Taraval Station Newsletter Mini Updates



Community Members,

In lieu of the Police Commission meeting on Wednesday - October 17, the monthly community meeting on Tuesday - October 16 at Taraval Station will be canceled.

Instead, join us at the Police Commission Meeting:

Wednesday - October 17, 2018
St. Ignatius College Prep
2001 37th Ave at 6PM

In this issue, you will find information on events that are happening in our district and around the city. This issue also contains the current crime statistics for robbery, burglary and auto burglary.

If you are reporting a crime in progress, dial 9-1-1. Also, call 9-1-1 to report fires, medical emergencies and any emergencies related to public safety.

To report a non-emergency incident (a crime that has already occurred and the suspects are gone) please call the SFPD non-emergency phone number at 415-553-0123 to have an Officer dispatched to meet with you.

You may also go to any SFPD district station to make a report.



Captain Robert Yick
Commanding Officer Taraval
Station



Next Community Meeting:

6.00 pm 7.00 pm

Canceled

Taraval Station Community

Thank you for subscribing to our Newsletter.

Please follow us on:

Twitter:

@SFPDTaraval

Website: http://www.taraval.org

Inside this issue:

Page:

- 1 Newsletter Updates
- 2 Save the Date Police Commission Meeting
- 3 SF Fire Department Fire Prevention and Public Education Safety Fair
- 5 Movies in McCoppin Square Oct
- 6 SFSafe Crime Prevention Through Environmental Design
- 8 SFSafe Recommendations of CCTV System
- 10 Park Smart
- 11 Notable incidents
- 14 Crime Maps (Oct 1-10)
- 17 Beware of Scams
- 18 Definition of Suspicious Activity
- 19 Definition of Community Policing
- 20 AlertSF
- 21 SFSAFE
- 22 Make the Right Call
- 23 Register your Security Cameras
- 24 Join SFPD
- 25 Your Feedback
- 26 Taraval Phone List



Save the Date

2018 Police Commission Presentation

Wednesday October 17, 2018 - 6pm Saint Ignatius College Preparatory

(The Doris Duke Wall Choral Room)



SAN FRANCISCO FIRE DEPARTMENT

Public Information Office

10-03-2018

DISTRICT 04 SAFETY FAIR

San Francisco Fire Department Fire Prevention and Public Education District 04 Safety Fair

Commemorating the 29th Anniversary of the 1989 Loma Prieta Earthquake

WHAT

San Francisco Fire Department (SFFD) District 04 will hold a Community Safety Fair for members of the public. This fair will include Fire Prevention and Education material, demonstrations, and answers to inspection questions. SFFD EMS members will teach hands only CPR, and our Recruitment team will be available to answer questions related to our Departments hiring process. Free Smoke detectors will be available while supplies last to residents of San Francisco.

Fire Recruitment will give a ½ hour presentation on how to become a San Francisco Firefighter, EMT, or Paramedic. (12-12:30AM)

NERT members will be giving a ½ hour NERT overview to provide information on upcoming trainings and how becoming a member helps you and the community. (11:30-1145)

Fire Inspector Kato will be giving a 1-hour fire prevention and education presentation. (12:45AM to 1:45PM)

WHEN Wednesday, October 17th, 2018

TIME: 11 AM — 2 PM

WHERE Tzu Chi Foundation, 2901 Irving Street. San Francisco, CA 94122

WHO

- Jonathan Baxter, San Francisco Fire Public Information Officer
- Inspector Tomie Kato, San Francisco Bureau of Fire Prevention
- · Recruitment Officer Keith Baraka, Division of Training
- Paramedics from the SFFD EMS Division
- SFFD Neighborhood Emergency Response Team (NERT) Members for Disaster Preparedness
- Department of Emergency Management (DEM) for Disaster Preparedness and 911 call center information.
- San Francisco Police Department A.L.E.R.T. Program
- Alisa Ann Ruch Burn Foundation
- Michael Wong, and associates from the Community Youth Centers
- · Department of Building Inspections
- · Firefighters from your local Firehouse
- City College of San Francisco Fire Science students
- Hands Only CPR instructors
- · Stop the Bleed Instructors

WHY


San Francisco Fire Department's enhanced Fire Prevention and Education team promotes Fire Safety through Community Outreach and Education. This is an effort to engage the communities we serve with their local Firefighters, EMT's and Paramedics.

VISUALS

- Live Fire Extinguisher Demonstration allowing for participation of the attendees.
- Fire Prevention Safety Handouts from NFPA, including creating an escape plan in your home and work place, fire extinguisher information and tips such as the PASS acronym.
- An ambulance will be available to look at and walk through with EMS staff.
- A Fire Engine will be present to look at and walk through with Suppression staff.
- Stop the Bleed Information and Demonstrations

CONTACT

Jonathan Baxter, San Francisco Fire Department: firepio@sfgov.org





CRIME PREVENTION THROUGH ENVIRONMENTAL DESIGN

Crime Prevention Through Environmental Design (CPTED)

THE BASIS OF CPTED

and an improvement in the quality of life. The goal of CPTED is to reduce opportunities for crime that may be inherent in the that can lead to a reduction in the fear and incidence of crime The proper design and effective use of the built environment design of structures or in the design of neighborhoods.

visual connection between residential and/or commercial units

and public environments such as streets, common areas,

parks, sidewalks, parking areas, and alleys.

Design the space to allow visibility by legitimate users and keep possible intruders under observation. Provide a good

NATURAL SURVEILLANCE

CORE STRATEGIES

Natural Surveillance (Visibility) Territorial Reinforcement Natural Access Control Maintenance

Properly placed windows can create the appearance that an

area can possibly be watched by someone.

of buildings with windows; the more windows the better. Stick to a highly populated area and try to stay in front

DO NOT take the road less traveled.

USER TIP

DID YOU KNOW?

Most architects and designers build aesthetically pleasing structures that unintentionally create unsafe spaces. For example: ambush points and/or sleeping areas Knowing what to look for in your environment is essential in crime prevention and/or becoming a victim of crime.

KNOW YOUR ENVIRONMENT

Lighting is an important element in any site design. Whether a single house or a shopping mall, appropriate lighting techniques should be used.

Myth: The brighter the light, the better.

a. Cast light against vertical surfaces, such as walls. If a wall is adequately light in color, it will reflect light into the adjacent spaces.

b. Emphasize key features such as celebrated doors and walkways.

c. Avoid abrupt transition between the brighter emphasized areas and relatively darker less emphasized areas.

e. Remember to illuminate the rear wall of an important space such as a lobby.

TERRITORIAL REINFORCEMENT

Territorial Reinforcement is the use of psychical attributes that expresses ownership such as fencing, pavement treatments, signage, and landscaping.



MAINTENANCE

Cleaning, repairing, and landscaping needs to be performed routinely to encourage use of the space for the intended purpose and discourage abnormal and criminal use.

Tree canopies are not to be lower than **6 feet**. Bushes are not to be higher than 2 feet.





NATURAL ACCESS CONTROL

People are physically guided through a space by the strategic Natural Access Control means of controlling access to a site. design of streets, sidewalks, and building entrances.

USER TIP

AVOID shortcuts like an alley or back entrance of a building. Ambush points and/or sleeping areas are often out of sight.

LIGHTING

d. Use deflectors, reflectors, and fogged lenses to avoid showing a bright naked bulb which causes glare.

October 2018

www.sfsafe.org

EDUCATING YOUR EYES TO HELP PREVENT CRIME

Crime Prevention Through Environmental Design (CPTED)





FOR RESIDENTIAL / BUSINESSES

LIGHTING

NOTE* It takes 20 minutes for your eyes to adjust from light to darkness. Illuminate areas with cut off fixtures to focus the light onto the ground.

FENCING / WALLS

Allow transparency for surveillance not to be used to create exclusiveness.

BARRIERS / LANDSCAPING

Create ownership, define territory, and control access to your property. Flying Dragon Tree or Chinese Bitter Orange Tree can be a deterrent. Additional security such as hostile landscaping plants like the

TRANSITION ZONES

Choose a foundation that indicates the transition between public > semi-public > semi-private > private

BUSINESSES

CELEBRATED ENTRYWAY

If your property blends into the environment you're likely to attract loiters. Create a focal point of entry to demonstrate ownership.

OUTDOOR SEATING (BENCHES)

Opt for a bench with a low arm rest in the middle to prevent sleeping on the bench.

EYES ON THE STREET

Arrange seating near windows facing the street to allow people to be your eyes.

USE MIRRORS

Use 90 degree mirrors to help people see corners and other potential blind spots.

7

9 N



KNOW YOUR ENVIRONMENT

Let anyone tailgate you into your residence or workplace via door or garage. YOU'RE NOT BEING RUDE by letting individuals use their own key for entry.

Remember the 2 foot 6 foot rule for bushes and tree canopies provided on the first page. Park or walk near overgrown bushes/shrubs that provide concealment opportunities.

Go into a store that has more than 10% of their windows covered by advertisements. Advertisements can provide concealment opportunities to offenders.

Shortcuts like an alley or back entrance of a building; look for the celebrated entryway.

Areas with no see-through decorative fencing that allow potential offenders to hide.

Parking in parking garages that don't allow pedestrians to see into structure. When parking please PARK SMART (Take ALL of your valuables with you.)



FOR MORE INFORMATION PLEASE CONTACT

San Francisco SAFE | Phone - (415) 553-1984 | Email - info@sfsafe.org

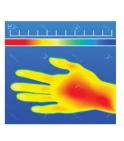
PAGE 2 OF 2

SEPTEMBER 2018



HIGH RESOLUTION

If you connect your camera to a DVR or other device, it will also need to be HD Compatible.



INFRARED (IR)

enables/disables the infrared depending Built-in IR cut-switch that automatically on the light conditions.

IN THE KNOW

Wider angled lenses help cut down the # of The camera's viewing angle determines how much space the camera will cover. Video Surveillance should be utilized at your property with at least one camera cameras required for overall coverage. facing towards the address street and camera should be registered with the

REGISTER YOUR CAMERA District Attorney's office

sfdistrictattorney.org/register-your-camera

RING SYSTEM www.ring.com



Video Doorbell #2

(Basic) Video Doorbell

www.sfsafe.org

EVERYONE

415) 553-1984

AWARENESS FOR

SAFETY

Battery-powered

Quick-release battery

<u>6</u>

Hardwired

Mounted Hardwired

.ED spotlights and siren

(Basic) Spotlight Cam

(Not Central Monitored) Alarm Security Kit

LED spotlights and siren

RING PROTECTION PLUS

Professional monitoring with cellular backup, plus unlimited video recordings.

上 S S N

www.nest.com





NEST Hello Doorbell

Hardwired



NEST Cam Indoor Hardwired **NEST AWARE**

Clips and Timelapses Intelligent Alerts

recommend the use of

Closed Circuit

SAFE and SFPD

CCTV relies on strategic placement of cameras, and observation of the

for Video Surveillance

Television System

camera's input captured on monitors.

NEST Cam Outdoor Hardwired

The information provided is intended to

DISCLAIMER

assist you in improving the overall level

It is not intended to replace existing of security of your home or property

or proposed security measures.



particular company and their cameras. The cameras found on this document

SAFE and SFPD do not endorse any

are the most commonly used for residential dwellings.

Page 1 of 2

NEST Alarm System

24/7 Continuous Recording Monthly subscription for

Activity Zones

Amcrest.com (CCTV)

- View and Record in wide-screen from remote viewing
- Pre-Installed 500GB Hard Drive (expandable) up to 3TB
- use of motion detection and/or resolution adjustments Longer recording times (up to 30 days) available with
- IP 66 indoor/outdoor weatherproof cameras 24 LEDS for night vision

- Works with Alexa for voice control
- 855 nn LEDS for night vision(25 ft)
- Arlo Smart adds powerful intelligence to your cameras. Customize alerts to detect people, specific zones, and

lock screen (optional service, includes 1-month trail)

contact first responders right from your smart phone's Flexible powering options use wire-free, plugged in 7 Days of Cloud Recordings

Arlo Pro 2 (Arlo.com)

Overview

Note: The following information is specific to commercial and retail establishments; however, can be applied to any location utilizing video surveillance.

Basic set up and maintenance problems can reduce the effectiveness of many systems.

- a. Resolution is it good enough for facial recognition.
- b. Camera position are they positioned for clear view of suspect.
- c. Lighting is it adequate to capture clear images both day and night.
- d. Image detail is the recorder set up for best image detail
- e. Maintenance are you maintaining your system properly so it can do its job when needed?

Set Up and Maintenance

- Backlighting when sun is bright at doorway, images in front appear darker or even black. Use another light source inside to counteract back light.
 - Low Frame Rate saves on drive space and gives better image quality, but you may not get an image at all (now you see him; now you don't).
 Obstructions displays and other objects blocking view should be eliminated.
- Focus Problems must check system regularly to prevent.

Minimum camera resolution should be 480 horizontal lines.

Good cameras have faster lenses (allows more lighting), larger maximum aperture opening (lets more light into the focal point of the camera) and controls image brightness (allows brighter images in dim lighting) – the more lighting, the more depth of field (greater depth of field; the more of the scene is in focus)

Focal Length - some cameras zoom in and out while others have a fixed focal length. The type of cameras used depends on what your needs are.

Transaction Areas - anything at a transaction point (cash register, toll booth, etc.), the subject's head should fill at least 15% of the total image in the frame, giving the detail you need.

Lines of Sight - lines of sight are always critical, make sure there are no obstructions.

Site Plan - the right site plan is crucial (retail store blueprint or diagram). Key camera spots are at transaction points (cash registers and entry/exit points) - the more cameras, the better

You want good camera overlap (you want multiple chances to capture good images). Extra coverage is also needed for aisles, restrooms and other key points.

Camera Height - placement is very important, make sure it is as close to eye-level as possible. Otherwise, you might lose out to a baseball cap

With a good site plan you can make sure you don't have any blind spots (you can toy around with camera positions, and do a test recording to see that you are getting what you want).

afternoon sunlight). Adding more light from a different direction balances lighting, giving better camera clarity (if sunlight is shining through large windows you can tent windows or add screens. Example: Artificial lighting (inside store) for cameras may be good in the morning, but by noon, the sun (through a doorway or window) can blow the entire frame out (add lighting to fill in for Interior Lighting – interior lighting can balance bright light from one direction (back lighting) by adding another light source from a different location (add a bank of lights)

Exterior Lighting – if lights are on timers, you must adjust appropriate to seasonal changes (Fall/Winter: gets dark earlier. Spring/Summer: gets dark later),

For more information please contact San Francisco SAFE | Phone - (415) 553-1984 | Email - info@efsafe.org



Park Smarts

If you love it, don't leave it.
Car thieves only need seconds to break in and steal your valuables.

Notable Incidents

*** Not all crimes are reported in the daily report, Address shown are the "Unit Block" where the incident took place.

Daily Crime Report :: Sun – Sep 30, 2018

Battery

11:17 am

2500 43rd Ave

Officers responded to a report of a battery. The victim reported that the suspect, her son, had punched her in the head because he believed that she had his money. The suspect then walked out of the victim's apartment. Responding officers located the suspect and after further investigation, the suspect was arrested.

Trespassing - Warrant Arrest - Arrested - Cited

10:18 am

2600 Lincoln Way

Officers responded to a report of trespassers in a house that was under construction. The victim reported that he had been working on the house but had not been over there for over a week and had been notified that there were possible squatters inside the house. Responding officers searched the house and detained eight people who were inside. An investigation revealed that one of the suspects had a warrant for his arrest and he was arrested. The other seven were cited.

Daily Crime Report :: Mon - Oct 01, 2018

Assault - Throwing Substance at Vehicle

2:35 pm

Junipero Serra Blvd & Winston Dr

Officers responded to a report of an assault. The victim reported that she was driving and had to quickly change lanes because the vehicle ahead of her had suddenly stopped. Afterwards, the suspect's vehicle pulled up on her side and started yelling at her and threw something at her vehicle as she attempted to move away from the other vehicle. The suspect then maneuvered his vehicle to cause the victim to stop her vehicle. Once stopped, the suspect got out of his vehicle and yelled at the victim again before driving away.

<u>Traffic Violation – No license Issued – Cited</u>

3:40 pm

Alemany Blvd & Sat Charles Ave

Officers were on patrol and observed a vehicle failing to attempt to making a stop at a posted stop sign. The officers conducted a traffic stop and a computer check on the driver revealed that her licensed had expired. The driver was cited.

Brandishing a Weapon

1:58 pm

1200 20th Ave

Officers responded to a report of someone brandishing a weapon. The victim told the officers that he was working in the area when the suspect engaged him in conversation and then asked if the victim would like to buy some marijuana. The victim declined and the suspect responded angrily before walking away. The suspect also lifted up his shirt to display what was possibly the handle of a firearm.

Notable Incidents (Cont.)

Daily Crime Report :: Tue – Oct 02, 2018

<u> Traffic Violation – No License Issued – Cited</u>

4:22 pm

Lincoln Way & 34th Ave

Officers were on patrol and observed a vehicle that did not have working brake lights. The officers conducted a traffic stop and a computer check on the driver revealed that his license had been expired since June. The driver was cited.

Battery - Cited

3:35 am

1300 46th Ave

Officers responded to a report of a battery. Responding officers arrived at the location and made contact with the victim and the suspect. The victim reported that the suspect was caught stealing ice cream by the store's exit and when confronted, the suspect angrily picked up a nearby store sign and hit the victim with it. The victim admitted to pushing the suspect away from her in an attempt to protect herself. The suspect stated that she went into the store because she wanted some ice cream but the victim accused her of stealing from the business before the victim touched the suspect and told her that she had to leave the store. After further investigation, the suspect was cited.

Daily Crime Report :: Wed - Oct 03, 2018

<u>Traffic Violation – No Driver License Issued – Cited</u>

8:55 am

Lincoln Way & LA Playa St

Officers were on patrol and observed a vehicle that failed to make a complete stop at a posted stop sign. The officers conducted a traffic stop and a computer check revealed that the driver's license had been suspended since 2001. The driver was cited.

Daily Crime Report :: Thu - Oct 04, 2018

Stolen Recover Vehicle - Arrested

7:16 pm

2400 Irving St

Officers responded to a report of a stolen vehicle. The witness reported that the suspect was observed moving two stolen mopeds, which belonged to the victim's friend. Responding officers located and detained the suspect, who stated that someone had told him that he could take the locked mopeds. A search of the suspect's property revealed numerous tools for cutting locks. After further investigation, the suspect was arrested.

Notable Incidents (Cont.)

Daily Crime Report :: Fri – Oct 05, 2018

Attempted Robbery - Arrested

10:40 pm

1100 Ocean Ave

Officers responded to a report of a robbery. The victim reported that the suspect had demanded money from him. The victim responded that he did not have any money and the suspect punched the victim in the eye before running across the street. Responding officers successfully located the suspect and after further investigation, the suspect was arrested.

Daily Crime Report :: Sat – Oct 06, 2018

Battery - Cited

8:31 pm

3200 20th Ave

Officers responded to a report of a battery. The victim, a security officer at Stonestown mall, reported that the suspect was not allowed on property and was in front of a coffee store while yelling and acting erratically. The victim was attempting to escort the suspect out of the area when the suspect suddenly elbowed the victim in the face. After further investigation, the suspect was cited.

Theft of a Bicycle - Warrant Arrest - Arrested

8:25 am

4000 Judah St

Officers were flagged down by the victim regarding a suspect who had just stolen a bicycle. The officers searched the area and located the bicycle with the subject standing next to it. The bicycle was later confirmed by the victim as belonging to her. The suspect stated that he had found the bicycle on the street and that it was his. The suspect was arrested.

See More

Daily Crime Reports

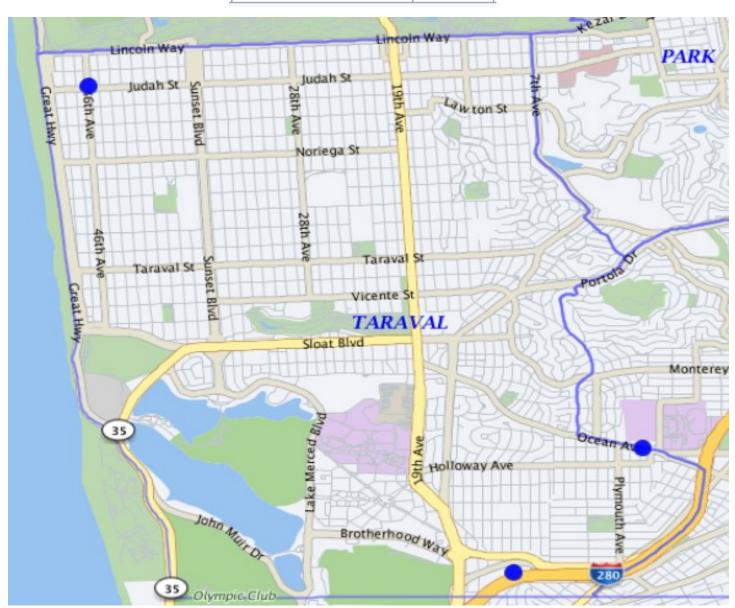
Do you want to know what happens daily in the District?

Read more at http://www.taraval.org/?cat=14

Note: Not all crimes are reported

Robbery 10/01/18 - 10/10/18

Firearm	1
Knife or Cutting Instrument	0
Other Dangerous Weapon	0
Strongarm (no weapon)	2
	3

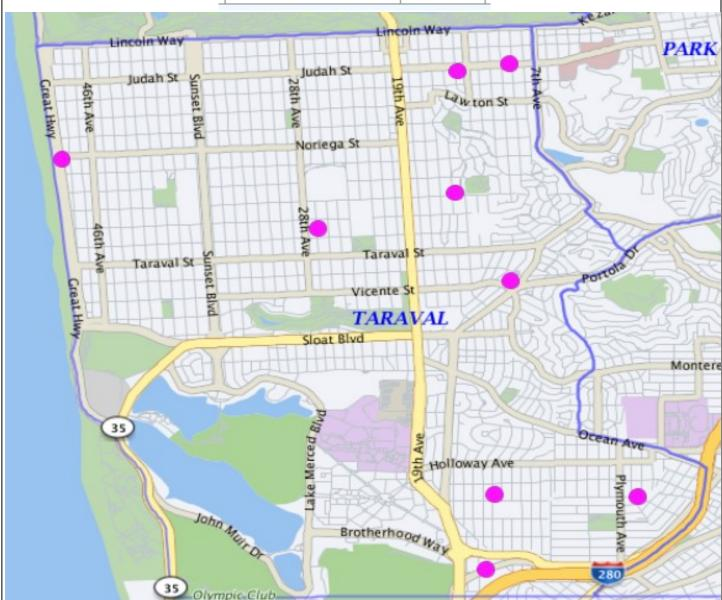


If the dot does not add up to the numbers, there may be locations with numerous incident with the same address.

*Note: The map accurately reflects the information available at the time of preparation. Numbers may or may not change as more information becomes available.

Burglary 10/01/18 - 10/10/18

ŀ	Attempted Forcible Entry	0	
	Forcible Entry	6	
	Unlawful Entry - No force	3	
Ī		9	ľ

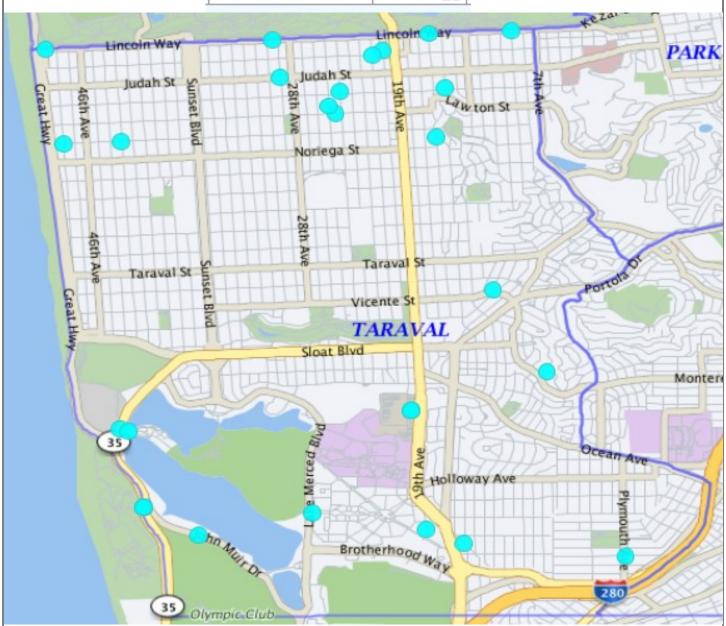


If the dot does not add up to the numbers, there may be locations with numerous incident with the same address.

*Note: The map accurately reflects the information available at the time of preparation. Numbers may or may not change as more information becomes available.

Auto Burglaries 09/01/18 - 09/30/18

<i>J</i> ,	
Auto Burglaries	28
	28



If the dot does not add up to the numbers, there may be locations with numerous incident with the same address.

*Note: The map accurately reflects the information available at the time of preparation. Numbers may or may not change as more information becomes available.

Beware of Scams

Fake Check Scams

Consumers paid with phony checks for work or for items they're trying to sell, instructed to wire money back to buyer

Prizes/Sweepstakes/Free Gifts

Requests for payment to claim fictitious prizes, lottery winnings, or gifts

Recovery/Refund Companies

Scammers contact victims and claim the consumer owes money on a fictitious debt or to help recover money lost in a previous scam

Advance Fee Loans, Credit Arrangers

False promises of business or personal loans, even if credit is bad, for a fee upfront

Phishing/Spoofing

Emails pretending to be from a well-known source ask consumers to enter or confirm personal information

Computers: Equipment and Software

Scammers claim to offer "technical support" for computer problems and charge a fee to fix a nonexistent problem

Scholarships/Grants

For a fee, a "search company" offers to conduct customized search for scholarships or grants for students. Scammers take money and run or provide a worthless list

Friendship & Sweetheart Swindles

Con artist nurtures an online relationship, builds trust, and convinces victim to send money

Charitable Solicitations

Scammers contact victims claiming to represent non-existent charities (or real charities they don't actually work for) and ask for donations.

Definition of Suspicious Activity

Suspicious activity is any observed behavior that could indicate a crime-related incident has been committed, or about to be committed. Unusual items or situations: A vehicle is parked in an odd location, a package/luggage is unattended, a window/door is open that is usually closed, or other out-of-the-ordinary situations occur.

Examples of Suspicious Activity:

- An individual peering into vehicles, to try, and locate any valuables left unattended.
- An individual trying door handles to vehicles, and/or residences to gain access to the vehicle and/ or residence.
- An individual checking front doors of residences to locate any unattended packages or individuals following delivery trucks to see where the truck is dropping off packages.
- Please dial 911 to report crimes in progress, suspicious activity or for life threatening emergencies. If it is not an emergency, dial (415) 553-0123.



Definition of Community Policing

Community policing, or community-oriented policing, is a strategy of policing that focuses on police building ties and working closely with members of the communities.

Homeless Outreach and Outreach to Drug Users:

Taraval Station has two officers that coordinate with city agencies to provide outreach and assistance to rehabilitate those who are dependent on illegal drugs and outreach to homeless individuals to connect them with resources and support.

Foot Patrols:

Taraval Station has 3 foot beat locations. These officers are assigned to Irving St, West Portal Ave and Ocean Ave.

Monthly Police Community Relations Meetings:

Community Meetings are going to be held continuously. Officers and sergeants also attend meetings with merchants groups, business groups, development authorities and others. Concerns are voiced and addressed through problem solving. These meeting will be on the third Tuesday of each month.

Email Updates:

Taraval Station will send out newsletter updates to residents in the District that alerts residents of crime trends, upcoming community events, crime prevention tips, and information on how to contact officers at the District Station.



AlertSF Notification System

24/7 emergency information to your wireless device

AlertSF

AlertSF is a text-based notification system for San Francisco's residents and visitors. AlertSF will send alerts regarding emergencies disrupting vehicular/pedestrian traffic, watches and warnings for tsunamis, flooding, and Citywide post-disaster information to your registered wireless devices and email accounts. Registrants can also sign up to receive English-language automated information feeds and/or alerts targeted to specific areas

To sign up for AlertSF please visit: www.alertsf.org

Twitter: @SF_Emergency

@SF_Emergency is the Department of Emergency Management's official Twitter account for emergency public information. In general we provide information on 1) what to do (e.g., avoid the area); and 2) what geographic area is impacted; and 3) whether the incident is related law enforcement, fire, transit, or traffic.

Follow us at @SF Emergency



SAFE engages, educates, and empowers San Franciscans to build safer neighborhoods through crime prevention, education, and public safety services that result in stronger, more vibrant and

San Francisco SAFE, Inc. (Safety Awareness for Everyone) is a community crime prevention and public safety program that works in cooperation with the San Francisco Police Department and other city agencies to help San Franciscans protect themselves from becoming victims. SAFE was created in 1976 as a project of the SFPD. In 1980, SAFE became a non-profit 501(c)(3) corporation, and 30 years later, continues to act as the crime prevention component of the police department. A major portion of SAFE's income comes from a grant contract with the SFPD, but SAFE also receives donations and grants in order to expand and enhance our crime prevention and public safety services. SAFE has also received numerous grant awards from the City and County of San Francisco, the San Francisco Mayor's Office, State Office of Criminal Justice Planning and local foundations. We have provided major support to the San Francisco Police Department and Mayor's Office by acting as a fiscal agent for these federal and state funded grants, along with participating in numerous crime prevention activities as a part of these grants.

https://sfsafe.org/

415-553-1984

Make the Right Call SF

Make the right call. Keep 9-1-1 available for emergencies.

9-1-1

Police, Fire & Medical Available 24/7

Is there a danger to life, property or the environment?

Is there a crime in progress?

Is someone having a medical emergency and needs immediate assistance?

Is there a fire?

If you answered YES to any of these questions, immediately call 9-1-1.

3-1-1

City Services & Information Available 24/7

Police reports for crimes not in progress such as:

- -Auto Burglaries
- -Petty Theft
- -Vandalism

Report graffiti, potholes, abandoned vehicles, or blocked driveways.

Garbage and recycling services

Street and park maintenance

Property Tax Payments

Birth Certificates

Marriage Licenses

Business Registration

415-553-0123

Police Non-Emergency Assistance Available 24/7

Noise complaints

Loitering

Citizen standby

MAKE THE RIGHT CALL

9-1-1

POLICE, FIRE & MEDICAL AVAILABLE 24/7

- · Is there a danger to life, property or the environment?
- · Is there a crime in progress?
- · Is someone having a medical emergency and needs immediate assistance?
- · Is there a fire?

If you answered YES to any of these questions, immediately call 9-1-1.

3-1-1

CITY SERVICES & INFORMATION AVAILABLE 24/7

- · Police reports for crimes not in progress such as:
- Auto Burglaries
- Petty Theft Vandalism
- · Report graffiti, potholes, abandoned vehicles, or blocked driveways.
- · Garbage and recycling services
- · Street and park maintenance
- · Property Tax Payments
- · Birth Certificates
- · Marriage Licenses
- · Business Registration

415-553-0123

POLICE NON-EMERGENCY ASSISTANCE AVAILABLE 24/7

- Noise complaints
- Loitering
- · Wellness checks



MAKETHERIGHTCALLSF.ORG

KEEP 9-1-1 AVAILABLE FOR EMERGENCIES







Register Your Camera

The San Francisco District Attorney's Office invites you to register your security camera. The goal of the program is to deter crime and promote public safety through collaboration between the San Francisco District Attorney's Office and the communities we serve. Please complete and submit all fields below, and carefully review the Policy & Terms of Use.

To register your camera, visit http://sfdistrictattorney.org/Register-Your-Camera





Join The S.F.P.D. - San Francisco's Finest

The San Francisco Police Department welcomes dedicated men and women to join us in serving our City. I encourage you to apply to become one of San Francisco's finest.

The City and County of San Francisco invites you to join a highly respected police department and serve the citizens of one of the most beautiful cities in the country. San Francisco Police Officers perform a wide variety of duties to promote public safety and security, prevent crime and enforce the law. Police officers perform a number of essential functions. For example, they patrol districts to prevent and detect crime; respond to calls for assistance; conduct criminal investigations; interact

with the community to build cooperation and support; pursue and arrest suspects; enforce traffic and parking laws; write reports and maintain records; work with superiors, peers, and others as a team; prepare for and participate in planned events; prepare for court and give testimony; and fulfill other administrative duties when required. This is much more than a job; it is an opportunity to build a career of which you can be proud.

Applying is Easy!

- 1. Apply with the City and County of San Francisco at (Entry Level (Q-2) Police Officer) Go to www.nationaltestingnetwork.com, choose law enforcement, and register to take the San Francisco exam (\$45). Financial assistance is available.
- 2. Choose an available exam date that's convenient for you.
- 3. Schedule your exam.

Have Questions? Contact the San Francisco Police Department Recruitment Unit

1245 3rd Street, 5th Floor, San Francisco, CA 94158

Phone: 415-837-7245 Fax: 415-575-6095



joinsfpd@sfgov.org



twitter.com/SFPDRecruitment



facebook.com/SFPDRecruitment

The San Francisco Police Department values diversity in its workforce, and is committed to fair and equal treatment of all applicants for employment. Discrimination on the basis of sex, race, religion, color, national origin, ancestry, disability, medical condition, marital status, sexual orientation, or other protected categories is prohibited and unlawful.



The SFPD wants to hear from YOU.

We are committed to excellence in law enforcement and are dedicated to the people, traditions and diversity of our City. Our mission is to provide service with understanding, response with compassion, performance with integrity and law enforcement with vision.

We welcome your comments. Let us know how we're doing, what we could be doing better and your thoughts on how your police department can work more closely with the community we proudly serve.

Visit us at <u>sanfranciscopolice.org/feedback</u>. Your feedback will help SFPD better serve our City. Comments will be reviewed by our Community Engagement Unit and forwarded to the relevant unit, department office or neighborhood station for review and follow up, if appropriate.


(If this is an emergency, please call 911. For non-emergencies, call 415-553-0123. You may also visit http://sanfranciscopolice.org/police-commendation-complaint for more information on providing input on SFPD policies and practices.)

SFPD RESOURCES

EMERGENCY: 911

Non-Emergency: 553-0123 Cell Phone 911: 911 / 553-8090 Customer Service Center: 311 SFPD Tip Line: 566-0115

Anonymous Tip-Line 575-4444 Chinese Tip Line: 315-2435 Text a Tip: 847411 (Tip 411) Blessing Scam Hotline: 553-9219 Graffiti Abatement: 850-6951



TARAVAL STATION RESOURCES

Taraval Station: 759-3100

Captain Robert Yick: 759-3100 - robert.yick@sfgov.org

Patrol Lieutenants: 759-3100

Taraval Administration & Community Sgt.: 759-3120 – Sgt. Lynn Pomatto Taraval Permits/ Code Abatement: 759-3123 – Officer Matt Faliano Neighborhood Deputy District Attorney: 553-1868 - Maggie Buitrago

Website: www.taraval.org / Taraval Station E-mail: SFPDTaravalStation@sfgov.org

To Reserve Our Community Room: taravalcommunityroom@sfgov.org

OTHER RESOURCES

Dept. of Parking & Traffic: 553-1943

DPW Dispatch 695-2020

S.A.F.E. 553-1984

ALL EMERGENCY CALLS: 911

We, the members of the San
Francisco Police Department, are committed to excellence in law enforcement and are dedicated to the people, traditions and diversity of our City. In order to protect life and property, prevent crime and reduce the fear of crime, we will provide service with understanding, response with compassion, performance with integrity and law enforcement with vision.