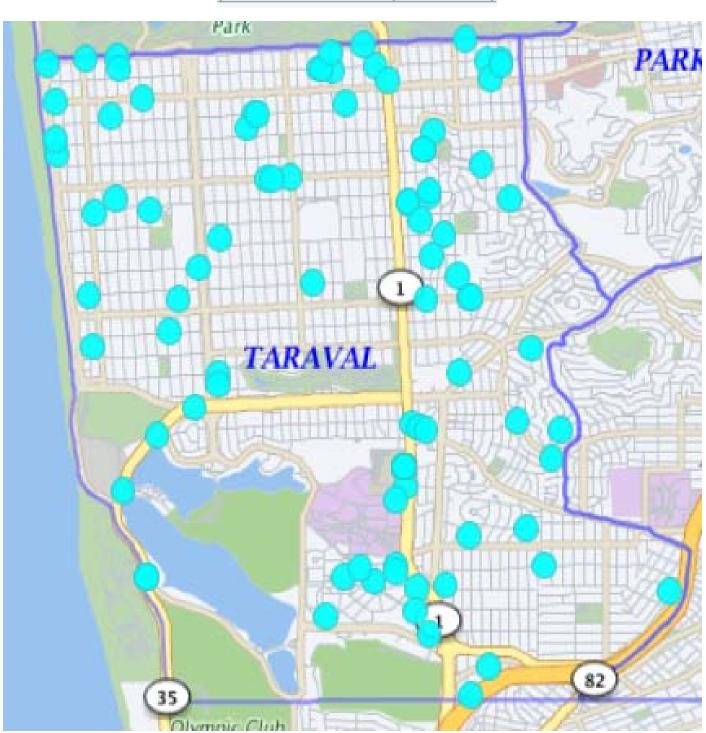
Auto Burglary 07/01/19 – 07/31/19

Auto Burglaries	131
	131



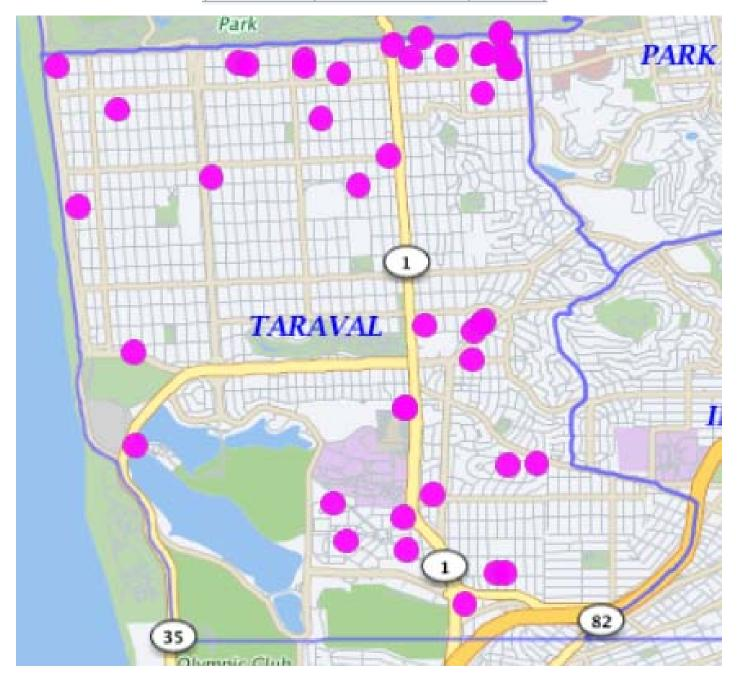
If the dots does not add up to the number, there may be multiple incidents with the same address.

*Note: The map accurately reflects the information available at the time of preparation. Numbers may or may not change as more information becomes available. *Production date 7/16/19 - 0900 hrs*

Commercial and Residential Burglaries

07/01/19 - 07/31/19

BURGLARY	Attempted Forcible Entry	0
	Forcible Entry	23
	Unlawful Entry - No force	21
		44

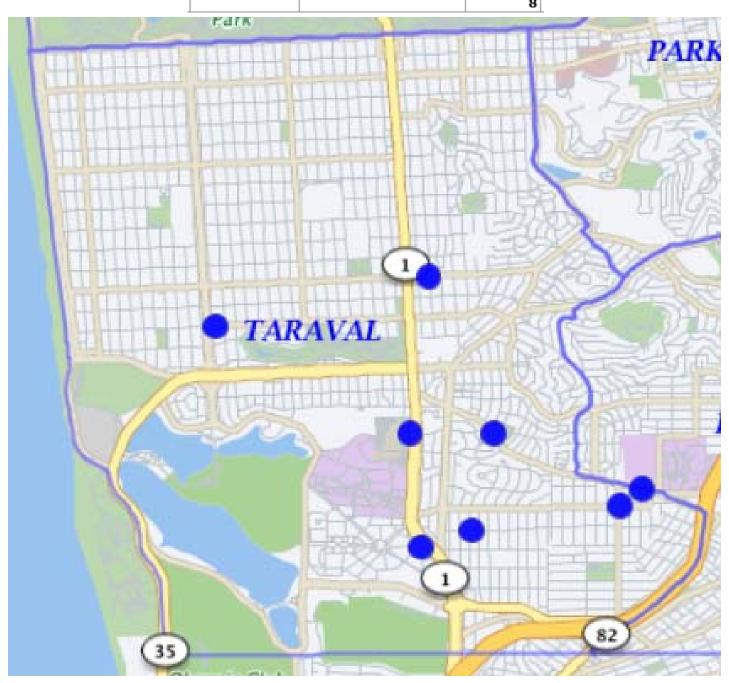


If the dots does not add up to the number, there may be multiple incidents with the same address.

*Note: The map accurately reflects the information available at the time of preparation. Numbers may or may not change as more information becomes available. *Production date 8/20/19 - 0900 hrs*

Robbery 07/01/19 - 07/31/19

ROBBERY	Firearm	2
	Knife or Cutting Instrument	0
	Other Dangerous Weapon	0
	Strongarm (no weapon)	6
		0



If the dots does not add up to the number, there may be multiple incidents with the same address.

*Note: The map accurately reflects the information available at the time of preparation. Numbers may or may not change as more information becomes available. *Production date 8/20/19 - 0900 hrs*