





Taraval Station Newsletter November 16 - November 22

Dear residents, merchants, and community stakeholders of the Taraval District,

This newsletter I offer thanks to the members of Taraval Station. Their work throughout this trying year has been steadfast and diligent. I share additional gratitude for the members that are scheduled to work over the holiday weekend whilst forgoing celebrations with their families.

I also wish you and your families a very Happy Thanksgiving.

- Compared to the same time last year (11/23/2019), the num-

bers year to date are as follows: Currently, we are down 32% in

currently up 38% in vehicle thefts and 18% in home and com-

- If you are reporting a crime in progress, dial 9-1-1(415-553-8090 on cell phones) to report fires, medical emergencies or any

emergency related to public safety. To report a non-emergency

incident (a crime that has already occurred and the suspects are

gone) please call the SFPD non-emergency phone number at 415

-553-0123 or you can go online to file certain reports at https://

www.sanfranciscopolice.org/get-service/police-reports/file-

vehicle burglaries, 24% in assaults, and 33% in robberies. We are

mercial burglaries. Officers are out in your neighborhood patrol-

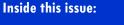
ling the streets and enforcing the law. Help us; If you see some-

Acting Captain Aaron Lozada

thing, Say something.

police-report

- Taraval Station



Page:

- 1 Newsletter
- 2 Happy Thanks Giving Don't Drink and Drive
- 3 Turkey Pick Up and Delivery
- 4 First Responder Appreciation
- 5 Holiday Toy Donation
- 6 SFPD Burglary Awareness Crime Prevention Video
- 7 Preventing Garage Door Break Ins
- 9- Package Theft Prevention Guide
- 10 Park Smart!
- 11 Police Commission Disciplinary Actions Report
- 12 Crime Definitions
- 13 Previous Weeks Notable Incidents
- 15 Crime Maps (November 16 November 22)
- 18 Requesting Police Report Copy
- 19 Community Boards
- 20 Definition of Suspicious Activity & Community Policing
- 21 Bias Free Policing
- 22 Feedback Commendations and Complaint
- 23 Join SFPD
- 24 What To Do During an Emergency
- 25 Make the Right Call SF
- 26 Resource Phone List



YOU CAN CALL 311 TO CONTACT THE DEPT. OF PUBLIC WORKS AND THE DEPT.OF PARKING AND TRAFFIC/ SFMTA. YOU CAN ALSO REPORT/REQUEST: STREET OR SIDEWALK CLEANING GRAFFITI STREETLIGHT REPAIR I ILLEGAL POSTINGS ABANDONED VEHICLES AND MUCH MORE... CHECK OUT THEIR WEBSITE AT SF311.ORG.



A/Captain Aaron Lozada Commanding Officer Taraval Station

San Francisco Police District Station #CommunityMeeting • Cammunity Courrs • Interior Commandy Devision • Response to Community Covisions and Cancerns autonomousling Constants

<u>Next Community</u> <u>Meeting:</u>

Virtual Community Meeting With A/Captain Aaron Lozada. Thursday, December 17, 2020 at 6:00 PM

Taraval Community Room Will Be Closed Until Further Notice.

Thank you for subscribing to our Newsletter.

Please follow us on:

Twitter:

@SFPDTaraval

Website: http:// www.taraval.org

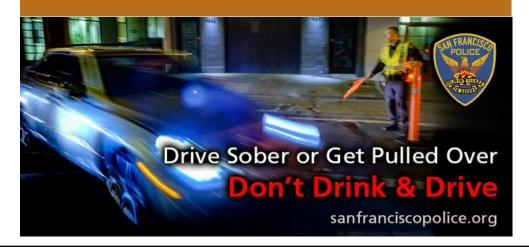




Don't Drink and Drive!

Have a Safe and Happy Thanksgiving!





UUUU





Turkey Pick Up and Delivery

On 11-25-20 Acting Captain Lozada and members of Taraval Station assisted OMI Family Resource Center, YMCA in picking up 400 turkeys and distributing them to families in need. Thank you for including us in this annual event.







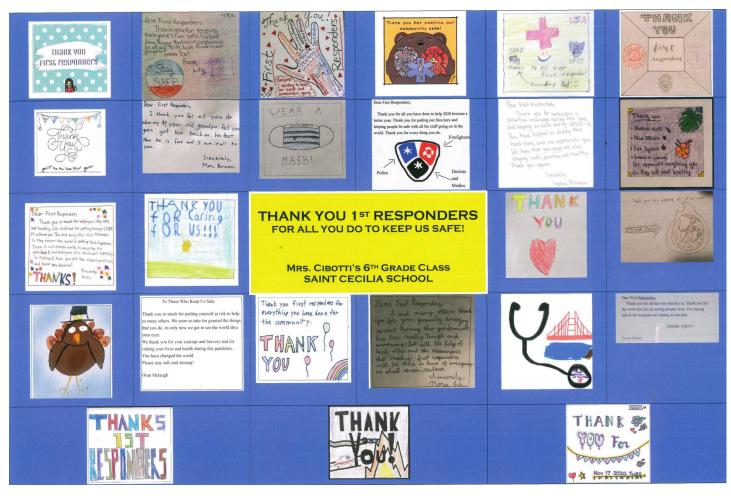




St. Cecilia's shows their appreciation to Officers at Taraval Station.

A BIG thank you to Saint Cecilia School, Mrs. Cibotti's 6th grade class for providing the Officers of Taraval Station with a reusable Starbucks coffee cups. We appreciate your thoughtfulness and amazing Thank you card poster.









Hello Community Members,

The Holiday season is rapidly approaching. San Francisco Police Department is having a toy drive to help bring joy to children in need. All District Police Stations will be participating in collecting toys and we would appreciate your support. Please come by anytime day or night and drop off your unwrapped toy donation. We will have a collection bin in our front lobby. Come and make a donation and show your holiday spirit. We are asking for NEW toys in original packaging and that they be unwrapped. Toys are for children 12 and under, boy or girl. Toy Drive ends Friday, December 18th! Please understand we cannot accept used toys or stuffed animals!

Help us bring holiday joy to San Francisco families in need. We thank you for your support.



Happy Holidays.

SFPD and Walgreens Team Up to Collect Toys for Children in Need

The San Francisco Police Department is asking for the public's help to bring holiday cheer to children in need. In our fifth year of collaboration with Walgreens, SFPD will be accepting donations of new, unwrapped toys at over 54 San Francisco Walgreens locations beginning Thursday, November 19 through Friday, December 18, 2020. Individuals can purchase or drop off a new, unwrapped toy in any San Francisco Walgreens that will be collected by the police department and donated to a child this holiday season. Last year, approximately 2,500 toys were donated at the City's Walgreens stores. The toy drive kicks off Thursday, November 19 at all Walgreens stores. Due to COVID19 there will be no public conference to announce the annual toy drive. For interview requests or for questions regarding the toy drive please contact the SFPD Media Relations Unit at 415-837-7395 or email at SFPDMedia@sfgov.org.





The San Francisco Police Department would like to remind the public to stay safe and help protect yourself from vehicle and home burglaries. Below are some simple steps you can take to help prevent your home or vehicle from being burglarized.

- Do not leave valuables in your vehicle
- Remove garage door opener from your vehicle if parked outside your garage
- Lock the door from your garage leading inside your home
- "Block the cord" garage door openers have an emergency release cord that, when pulled, disconnects the door from the mechanism thereby making it easy for burglars to enter your garage

For more information on how to protect yourself, your family and your home from burglary please click on the link below and watch our safety video.

The video can be viewed by clicking this link: <u>https://vimeo.com/477012071</u>



Upload, livestream, and create your own videos, all in HD.







PREVENT GARAGE DOOR BREAK-INS

Garages can sometimes be the most vulnerable area of the home and they are often the entry point most targeted by thieves because of the easy access to the home. Here are some tips to help secure your garage and protect it from theft.



ALWAYS CLOSE YOUR GARAGE DOOR

This may seem obvious, but just drive through any residential neighborhood and you'll likely see a few wide-open garage doors. This is an invitation to burglars and at the very least, you're allowing passersby to easily view the contents of your garage.

TARAVAL STATION



Add vinyl adhesive to reinforce garage windows. You can also opt for a frosted or translucent glass design to allow sunlight in while obscuring contents inside.



When leaving on a vacation or for extended periods of time, disconnect automatic door motor and install a manual lock.



INSTALL SURVEILLANCE CAMERAS

There should be at least 1 exterior mounted camera facing the street and registered with the D.A.'s office.



Garage doors should be as secure, sturdy, and well-built as your front door and should remain in good condition and tight fitting. Deadbolts should also be added to the garage-to-house door.

INSTALL MOTION-SENSITIVE LIGHTS

Homes and garages with poor exterior lighting become more appealing targets for burglars. Ensure all entry points are well-lit. Constant lighting supplemented by motion sensitive lighting is best.



A garage door remote is basically another key into your home and thieves won't hesitate to use it if they find it. Opt to use a remote on a keychain.

TIE EMERGENCY RELEASE CORD

Tying your emergency release cord into a small ball will make it more difficult to reach by thieves who manage to break the garage windows.



SECURE ANY VALUABLES

Keep all tools in cabinet systems with locks and be sure to hang and lock any bicycles. As much as possible, try to avoid keeping valuable items in the garage or inside vehicles.



INSTALL INTERIOR MAIL SLOT HOOD COVER

If the garage door is equipped with a mail slot, a hood cover will prevent any view into the garage and its contents, eliminating enticement to enter.

For additional information, please contact SF SAFE at (415) 553-1984 or visit sfsafe.org



Your home is only as safe as its weakest entry point.

Your garage is an important part of your home and securing your garage is one of the most essential steps to securing your entire home. It is always recommended to regularly check and update your home's security system and safety measures.

For more information, please contact SF SAFE at (415) 553-1984 or visit sfsafe.org.



With the Covid-19 restrictions lifting in phases and many of us are starting to venture out again, here are some Package Theft Prevention Guide from SFSafe to help prevent your packages from being stolen.



PACKAGE THEFT PREVENTION GUIDE

🔁 WON'T BE HOME?

Use the "*Hold Package*" option at USPS.com to have packages held at location post office for pick up. You can also arrange for neighborhoods to pick up any packages that might be delivered.

USE SPECIAL SERVICES

Use USPS special services like Signature Confirmation or Registered Mail to add a layer of security.

CUSTOMIZE DELIVERIES

Customize deliveries by adding specific delivery instructions using USPS.com and your tracking number. You can also schedule packages to arrive when you are home or reroute packages.

DELIVER TO SECURE LOCATIONS Send packages to secure locations such as

Amazon Lockers, FedEx and UPS locations, P.O. Boxes, and local post office.

REQUEST NONDESCRIPT PACKAGING

When completing your online order, opt for packaging that conceals the item or select the 'gift' option to ensure package arrives in a plain box especially when ordering from a high-end store.



USE MODERN ALTERNATIVES Take advantage of contemporary options

like smart lockers, lockboxes, cameras, motion detection lighting, alarms like Package Guard, and services like Doorman.



Visit www.sfsafe.org for more safety tips!

choose another target.



Park Smart!

TARAVAL STATION

THE KEYS TO PARKED CAR SAFETY ARE IN **YOUR HANDS!**

If you love it, don't leave it.

DON'T TEMPT A CAR THIEF!

ΫŲ

Car thieves only need seconds to break into your car. So Park Smart, and especially keep your trunk clear.

Take everything with you.







Taraval Station



Police Commission Disciplinary Actions "Veronese" Reports

Quarterly Disciplinary Review Board report is located at: https://sfgov.org/policecommission/police-commission-disciplinary-actions-veronese-reports

Published Reports

Information to the community on Use of Force, Early Intervention System, FDRB Reports, Reports on IAD and Police Commission Sustained Complaints and Sworn Demographics and General information regarding the investigation of Officer Involved Shootings, including the Quarterly Update on Officer Involved Shooting Investigations located at:

https://www.sanfranciscopolice.org/your-sfpd/published-reports

Department Published Reports

Use of Force, Stops & Arrests

The Quarterly Report on Arrests, Uses of Force and Stop Data is published quarterly per section 96.A.3 of the San Francisco Administrative Code.

Firearms Discharges

Every time an officer discharges their weapon, no matter the circumstance, the Department convenes the Firearms Discharge Review Board (FDRB) per DGO 3.10. The FDRB meets as needed quarterly, and findings of the FDRB are presented to the San Francisco Police Commission.

Early Intervention System

The San Francisco Police Department's Early Intervention System (EIS) is a structured system that identifies and manages behaviors that result in performance related problems by individual members. The EIS system, per DGO 3.19, is a non-disciplinary intervention to assist members in professional development. EIS publishes reports quarterly.

Officer Involved Shootings (OIS) Historical Data

Officer Involved Shootings, Suspect-Involved, 2009 - 2019

SFPD updates the yearly statistics for the Officer Involved Shootings (OIS) Historical Data each year in February for the prior year.

Memorandum of Understanding (MOU) between the San Francisco District Attorney's Office and the San Francisco Police Department

The MOU outlines the agreement between the San Francisco District Attorney's Officer and the San Francisco Police Department regarding the procedures for the criminal investigation of "Covered Incidents" to determine if an officer committed a criminal offense.

Historical Traffic Stops Reports

The Department previously used eStop to collect information on traffic stops. On July 1, 2018, the Department discontinued the use of eStop and began using the State of California's Stop Data Collection System (SDCS). Current stop data collection can be found in the quarterly 96a Use of Force/Encounter Report for the correlating quarter.







Crime Definitions

Robbery – Robbery is the taking of property from another by using force or by using fear.

Assault – An assault is an unlawful attempt, coupled with the present ability, to commit a violent injury on another person.

Battery - (Misdemeanor battery) is any willful and unlawful touching of another. (Felony battery) is the use of force or violence upon the person of another that causes serious bodily injury.

*Assault is when a person swings their arm and **battery** is when that arm makes contact with another person.

Aggravated Assault – Assault upon another person with a deadly weapon or instrument other than a firearm or by any means of force likely to produce great bodily injury.

Burglary – The intent upon entry into a property to commit grand theft, petty theft, or any felony.

Grand Theft – Grand theft is theft committed when the value of the money, labor, or property taken exceeds \$950.

Petty Theft – Theft where the value of the property taken is less than \$950.







Previous Weeks Notable Incidents

*** Not all crimes are reported in the daily report, addresses shown are the "Unit Block" where the incident took place.

Daily Crime Report :: Mon – November 16, 2020

TARAVAL STATION

No notable incidents for this day. For more information, Go to http://www.taraval.org/?p=17971

Daily Crime Report :: Tue – November 17, 2020

<u>Evading Police</u> <u>5:42 pm</u> Josepha Ave & Gonzalez Dr

Officers were on patrol in the area when they observed a vehicle traveling at a high rate of speed and attempted to conduct a traffic stop. However, the vehicle immediately fled at a reckless and unsafe speed and the officers did not persist in their attempt.

Warrant Arrest – Arrested

<u>8:32 am</u>

100 San Marcos Ave

Officers responded to a report of suspicious activity of the suspect attempting to break into a nearby house. Responding officers located the suspect and a computer check revealed an arrest warrant. The suspect was arrested.

Traffic Violation – No Driver's License – Cited

<u>7:41 pm</u>

Buckingham Way & 20th Ave

Officers responded to a report of a possible stunt show forming and arrived at the location. One vehicle in the area attempted to immediately drive away, against the street's traffic, and the officers conducted a traffic stop. A computer check on the driver revealed that he had only been issued a learner's permit and did not have a driver's license. The driver was cited.

Daily Crime Report :: Wed – November 18, 2020

<u>Assault – Arrested</u> <u>6:59 pm</u> Judah St & 46th Ave

Officers responded to a report of a physical altercation. Responding officers arrived at the scene and located the victim, who was yelling at the suspect while he was walking away from the victim. The victim reported that he and the suspect were friends and had attempted to greet the suspect earlier but the suspect responded by flailing his arms and hitting the victim. The victim stated that he attempted to defend himself with his skateboard but did not hit the suspect with it. After further investigation, the suspect was arrested.

Trespassing

<u>3:04 pm</u>

100 Cerriots Ave

Officers responded to a report of suspicious activity. The victim presented the officers with surveillance footage of the suspect, who was looking intently at the victim's home for no apparent reason. After viewing the provided footage, an officer on scene recognized the suspect from a previous interaction and identified the suspect.





Previous Weeks Notable Incidents

*** Not all crimes are reported in the daily report, addresses shown are the "Unit Block" where the incident took place.

Daily Crime Report :: Thu – November 19, 202

TARAVAL STATION

<u>Arson</u>

<u>12:29 am</u>

4200 Lawton St

Officers responded to a report of a fire, which was later extinguished by the SFFD. An investigation revealed burn marks near the building's mail slot with smoke damage located on the ceiling.

<u> Assault – Arrested</u>

<u>10:56 am</u>

1300 46th Ave

Officers responded to a report of a shoplifting incident. The victim reported that the suspect had entered the store without wearing a mask and proceeded to immediately eat multiple items of food without paying. The victim attempted to detain the suspect and locked the door but the suspect used a pole to break the store's windows and proceeded to exit the store. Responding officers located the suspect and after further investigation, the suspect was arrested.

Daily Crime Report :: Fri – November 20, 2020

Battery

<u>6:51 pm</u>

47th Ave & Judah St

Officers responded to a report of a battery. The victim reported that he had been crossing the street with his family when a fast vehicle approached the crosswalk. The victim told the vehicle's driver to slow down. The driver responded angrily by exiting his vehicle and punching the victim before a family member intervened and separated them. The driver then drove away in his vehicle.

Daily Crime Report :: Sat – November 21, 2020

<u>11:30 am</u>

1200 47th Ave

Officers responded to a report of a fire. The victim reported that she had heard some suspicious noises from the garage. When she went to investigate, she observed a fire had ignited in the garage by the mail slot. The fire was later extinguished by family members

Daily Crime Report :: Sun – November 22, 2020

No notable incidents for this day. For more information, Go to http://www.taraval.org/?p=17992

Note: Not all crimes are reported

Read More

Daily Crime Reports

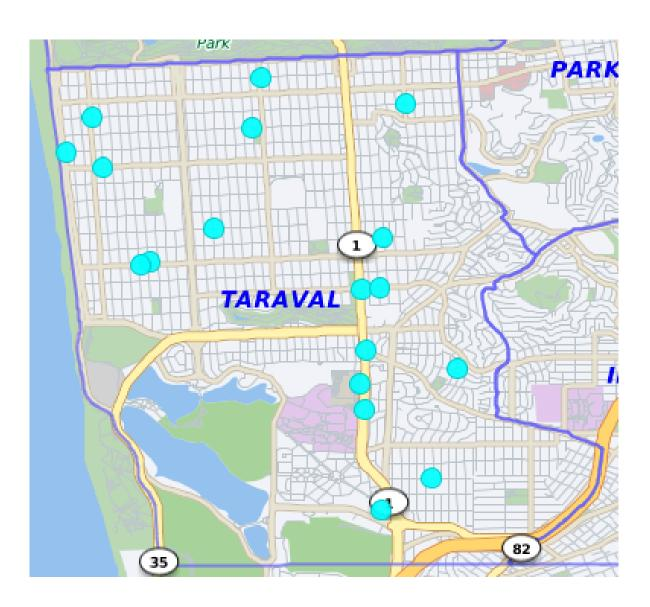
Do you want to know what happens daily in the District?

Read more at <u>http://www.taraval.org/?cat=14</u>



Auto Burglaries 11/16/20 –11/22/20

Auto Burglaries 19



If the dots does not add up to the number, there may be multiple incidents with the same address.

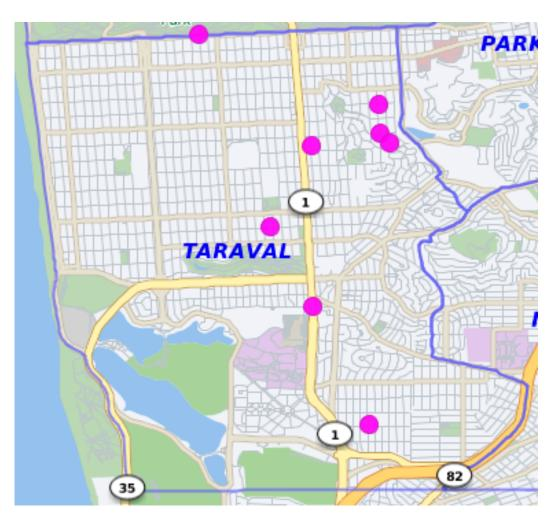
*Note: The map accurately reflects the information available at the time of preparation. Numbers may or may not change as more information becomes available. *Production date* 11/23/20 - 1300 hrs



Commercial and Residential Burglaries

11/16/20 - 11/22/20

BURGLARY	Attempted Forcible Entry	1
	Forcible Entry	5
	Unlawful Entry - No force	2
		8



If the dots does not add up to the number, there may be multiple incidents with the same address.

*Note: The map accurately reflects the information available at the time of preparation. Numbers may or may not change as more information becomes available. *Production date* 11/23/20—1300 hrs





Robbery 11/16/20 – 11/22/20

ROBBERY	Firearm	0
	Knife or Cutting Instrument	0
	Other Dangerous Weapon	0
	Strongarm (no weapon)	0
		0

If the dots does not add up to the number, there may be multiple incidents with the same address.

*Note: The map accurately reflects the information available at the time of preparation. Numbers may or may not change as more information becomes available. *Production date* 11/23/20 - 1300 hrs





Request a Police Incident Report Copy

The San Francisco Police Department is concerned for your health and safety, especially during the COVID-19 pandemic. We have closed our in person request window at Police Headquarters (1245 3rd Street) to adhere to social distancing recommendations and to minimize exposure to the coronavirus. Please note copies of Police Incident Reports **ARE NOT** available from Police Stations. **Obtaining a copy of your report is FREE**. See options below to request a police report.

TR COUNTROL	I WOULD LIKE TO REQUEST A COPY OF MY POLICE REPORT *REPORTS ARE NOT TO BE RELEASED AT DISTRICT STATIONS*
	Determine the type of report and whom is requesting:
1	• Victim of a DV, Sexual Assault, Stalking, Elder Abuse, or Human Trafficking – Go to Step 2
L	General Crime or Collision Report – Go to step 3
	Public Information or Voluminous Requests – Go to Step 4
	Media requests direct to Media Relations 415-837-7395 or sfmediarelations@sfgov.org
	Station personnel are not authorized to release this report to the public. The release will be facilitated through CISU only (<u>sfpd.records@sfgov.org</u>)
	Victim of DV, Sexual Assault, Stalking, Elder Abuse, or Human Trafficking
2	 Provide SFPD Form 591 (appropriate language version) to requestor. During business hours (0800 hrs. to 1700 hrs. Monday – Friday) Call CISU 415-575-7232 and ask to speak with a Supervisor. They will walk you through next steps. NOT during business hours (1800 hrs. to 0800 hrs. or anytime Saturday and Sunday), notify the requestor that they may mail, email or provide form to CISU in person. CISU will process the request within 5 business days.
	CISU is located at Police Headquarters 1245 3 rd Street, Main Floor Lobby. CISU is open to the public from 0800 hrs. to 1700 hrs. Monday – Friday.
	For more info go to SFPD website → Get Service → Obtain a Police Report or Traffic Collision Report → Domestic Violence, Sexual Assault, Stalking, Human Trafficking, Elder Abuse
	**Note to Station: On occasion CISU may contact Station personnel to facilitate the validation of an individual's identification. CISU will provide instruction at time of contact.
	Station personnel are not authorized to release this report to the public. The release will be facilitated through CISU only (<u>sfpd.records@sfgov.org</u>)
	1. General Crime: Provide SFPD Form 491E (or appropriate language version) to requestor. They may mail, email or provide form to CISU in person. CISU will process the request within 10 calendar days
2	 Collision report (Hit & Run, Drunk Driving and Personal Injury cases): Provide SFPD Form 491E (or appropriate language version) to requestor. Generally, a Collision report is not available until a minimum of 5 days after the date of the incident.
	For more info go to SFPD website $ ightarrow$ Get Service $ ightarrow$ Obtain a Police Report or Traffic Collision Report
	Public Information or Voluminous Requests or requests for incident photos, video, body camera footage, statements, etc. direct them to make a Public Records Request via:
4	https://www.sanfranciscopolice.org/get-service/public-records-request
	SFPD 602







Community Boards Conflict Resolution Center 601 Van Ness Avenue, Suite #2040, San Francisco, CA 94102 (415) 920-3820 • CommunityBoards.org

WHAT IS MEDIATION?

Mediation is a confidential and voluntary meeting where people discuss difficulties they are having with each other assisted by impartial third-parties, our Community Mediators.

Mediators help people come up with workable and lasting solutions. They do not give advice or make judgments. The goal is to help everyone feel heard, understood and respected.

IS THIS YOUR PROBLEM?

- Noise disturbance
- Landlord & tenant disputes
- Roommate disagreements
- Family conflicts
- Neighbor issues
- Communication breakdowns
- Harassment
- Tree & vegetation care
- Fence maintenance
- Property repairs
- Pet problems
- Parking issues
- Vandalism or graffiti
- Or something else?

Start Your Mediation Today!

¿QUÉ ES LA MEDIACIÓN?

La mediación es una reunión de tipo voluntario y confidencial, en donde las personas que se encuentran en dificultades con otras se reunen para discutir entre ellas con la ayuda imparcial de terceras personas, las cuales son nuestros mediadores comunitarios.

Los mediadores ayudan a la gente a encontrar soluciones prácticas y duraderas. Los mediadores no dan consejos ni hacen juicios. El objetivo es ayudar a todos a sentirse escuchados, comprendidos y respetados.

¿ES ÉSTE SU PROBLEMA?

- · Bulla, ruido
- Disputas entre propietarios e inquilinos
- Desacuerdos entre compañeros de cuarto
- Conflictos familiares
- Problemas de vecinos
- Interrupciones de la comunicación
- · Acoso, hostigamiento
- · Cuidado de la vegetación
- · Cuidado de la cerca
- · Reparaciones de propiedades
- Problemas con las mascotas
- · Problemas con el estacionamiento
- · Vandalismo o graffiti
- Otros problemas

¡Inicie hoy su mediación!

何謂調解?

調解是一種另類解決爭議的方 法,由獨立第三者(我們的社 區調解員)協助調解爭議雙方 的矛盾。調解過程是完全自願 及保密的。

調解員協助當事人通過談判尋 求共同所能接受的最終解決方 案。調解員是客觀的,不會參 與自己的意見,或者判斷。除 了解決矛盾,調解的目的是讓 當事人雙方覺得他們的問題被 重視,理解和尊重。

您是否遇到過以下的問題?

- 噪音干擾
- 業主與租客的糾紛
- 室友分歧
- 家庭衝突
- 鄰居關係
- 溝通障礙
- 花木樹草的護理
- . 護欄維修
- 物業維修
- 竈物問題
- 停車問題
- 惡意破壞或塗鴉
- 其他問題

今天開始調解!







Definition of Suspicious Activity

Suspicious activity is any observed behavior that could indicate a crime-related incident has been committed, or about to be committed. Unusual items or situations: A vehicle is parked in an odd location, a package/luggage is unattended, a window/door is open that is usually closed, or other out-of-the-ordinary situations occur.

Examples of Suspicious Activity:

- An individual peering into vehicles, to try, and locate any valuables left unattended.
- An individual trying door handles to vehicles, and/or residences to gain access to the vehicle and/ or residence.
- An individual checking front doors of residences to locate any unattended packages or individuals following delivery trucks to see where the truck is dropping off packages.
- Please dial 911 to report crimes in progress, suspicious activity or for life threatening emergencies. If it is not an emergency, dial (415) 553-0123.



Definition of Community Policing

Community policing, or community-oriented policing, is a strategy of policing that focuses on police building ties and working closely with members of the communities.

Homeless Outreach and Outreach to Drug Users:

Taraval Station has two officers that coordinate with city agencies to provide outreach and assistance to rehabilitate those who are dependent on illegal drugs and outreach to homeless individuals to connect them with resources and support.

Foot Patrols:

Taraval Station has 3 foot beat locations. These officers are assigned to Irving St, West Portal Ave and Ocean Ave.

Monthly Police Community Relations Meetings:

Monthly community meeting are currently on hold due to the current situation, we will update everyone with the date and location of our next meeting. Stay tune for more info.

Email Updates:

Taraval Station will send out newsletter updates to residents in the District that alerts residents of crime trends, upcoming community events, crime prevention tips, and information on how to contact officers at the District Station.







Everyone deserves to be



SFPD officers undergo Implicit Bias & Procedural Justice training.

treated fairly.

Our goal is ensure fair, impartial community policing.

We're dedicated to providing *Safety With Respect for All.*

Learn about our ongoing efforts to eliminate bias and increase accountability at sanfranciscopolice.org/bias-free





每個人都應該得到公平的對待。

SFPD 官員接受不偏不倚的程序及正義 培訓。我們的目標是確保公平 公正的警務。

我們致力提供所有安全及尊重。

想了解更多地消除偏見並增加問責制, 請上網到我們的網站 sanfranciscopolice.org/bias-free。 A guiding principle of the San Francisco Police Department is its commitment to treating all people with dignity, fairness, and respect. It is crucial for our members to carry out their duties in a manner free from bias and eliminate any perception of policing that appears biased. Biased policing is unsafe, unjust, and ineffective. It also alienates the public, fosters distrust of police, and undermines legitimate law enforcement efforts.

The SFPD is dedicated to ensuring our officers and professional staff provide unbiased, quality service to the diverse communities we work for. Our goal is to provide fair and positive interactions between San Francisco officers and the people we are proud to serve.











Police Commendation

https://www.sanfranciscopolice.org/get-service/police-commendation

Everyone appreciates a compliment! There are several ways you can offer a compliment to our officers and civilian workers for a job well done:

You can email the Captain of the station in your neighborhood. For Taraval Station, Email Aaron.Lozada@sfgov.org You can contact the department's Community Engagement Division, at: <u>sfpdcommunityrelations@sfgov.org</u>.

You can also write to or email Chief William Scott:

San Francisco Police Headquarters, Chief's Office 1245 3rd Street, 6th Floor San Francisco, CA 94158 <u>SFPDChief@sfgov.org</u>

Police Complaint

https://www.sanfranciscopolice.org/get-service/police-complaint

The San Francisco Police Department is committed to ensuring that all of our officers and civilian staff provide unbiased, quality service to our City's diverse communities. Toward that goal, the SFPD and the City of San Francisco provide several ways to file a complaint.

The Department of Police Accountability is charged with impartially investigating complaints against SFPD officers and making policy recommendations regarding police practices. You can also call the DPA at <u>1-415-241-7711</u> (the TTY line is <u>1-415-241-7770</u>) or visit the Department of Police Accountability website to file a complaint at <u>https://sfgov.org/dpa/</u>.

The DPA is located at 1 South Van Ness Ave., 8th Floor, San Francisco, CA 94103.

You may also contact a department supervisor at any SFPD police station. <u>Each station</u> is open 24 hours a day. SFPD personnel are required to receive complaints courteously and to assist you with filing them.





Join the SFPD – and be part of San Francisco's finest!

San Francisco is a world-class city with a world-class police force. From Fisherman's Wharf to Golden Gate Park and from Nob Hill to the Tenderloin, whether we're on foot patrol, horseback, or in squad cars, investigating felonies, responding to emergencies or leading classes on public safety, we're working with you to help keep our community safe.

"The San Francisco Police Department offers qualified men and women the opportunity to make a positive difference in our citizens' daily lives. I encourage you to apply today to see how you can become one of San Francisco's finest."

- Chief William Scott

Applying is easy!

We are accepting Entry Level (Q-2) Police Officer applications. To apply please follow the 2-step process:

- 1. Apply with the City and County of San Francisco at www.jobaps.com/sf (Entry Level (Q-2) Police Officer)
- Go to <u>www.nationaltestingnetwork.com</u>, choose law enforcement and register to take the San Francisco Police Department's Written Examination*.

*As part of this process, you will need to establish an account with NTN. A fee is required to take the written examination. Candidates with demonstrated financial hardship may submit a request to have the fee waived prior to test registration. See "Candidate FAQ #27" on the NTN website (<u>https://nationaltestingnetwork.com/publicsafetyjobs/faqs.cfm</u>) to learn more on how to apply for a fee waiver.

Have Questions? Contact the San Francisco Police Department Recruitment Unit

1245 3rd Street, 5th Floor, San Francisco, CA 94158 Phone: 415-837-7270 Fax: 415-575-6095

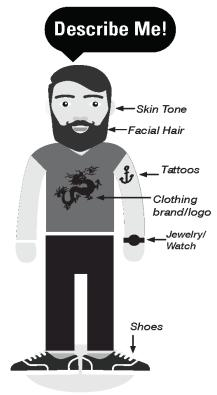




The San Francisco Police Department values diversity in its workforce, and is committed to fair and equal treatment of all applicants for employment. Discrimination on the basis of sex, race, religion, color, national origin, ancestry, disability, medical condition, marital status, sexual orientation, or other protected categories is prohibited and unlawful.







How to Describe a Suspect

Providing a detailed description of a criminal suspect can help solve crimes in San Francisco. Suspects can easily change their appearance with a hat, jacket or glasses. It is important to be mindful of unique characteristics such as body markings, tattoos, shoes and specific clothing markings, like logos.

Note the Following Unique Characteristics:

Race	Sex	Age	_Height	Weight		
Hair	Eyes	Complexion_				
 Physical Characteristics (slight or heavy build, scars, marks, tattoos, manner of walk, mustache, glasses) 						

- Clothing (type and color, logos or brand names, shoes, jewelry, accessories)
- Weapon (type of weapon used by the suspect: rifle, shotgun, automatic, revolver, knife)
- · Remarks (note anything the suspect says, accent, any names used)
- Means of Escape (vehicle or foot, license plate number, year, make, model, color, traveling in which direction)

If it's safe, take a photo of the suspect, vehicle, license plate number, etc.

What to Do During an Emergency

How to Call 911 in an Emergency

- Remain Calm and Dial 911 Immediately
 - WHEN to Dial 911
 - · If a crime is posing an immediate threat to you or others
 - · If there is a medical emergency
 - · If the incident is in progress
 - · If the incident just occurred and you know where the suspect is
- ☑ State the following information:
 - WHERE the incident is happening and WHAT is occurring,
 - for example: "I'm at 1234 Market Street and I've just been robbed"
 - · Tell the operator if you are in immediate danger or are being threatened
 - Be brief, clear and accurate
- As long as it is safe, stay on the line and answer the operator's questions
- Describe each suspect separately from head to toe (see more information on the back of this card)

Other Methods of Reporting

- ☑ To file a report online, visit sanfranciscopolice.org/Reports
- ☑ For TTY users, pressing the space bar every few seconds will help your call be recognized faster
- ☑ For non-emergency reporting, dial 311 or 415-553-0123 within SF or 415-701-2311 outside SF
- ☑ To call SFPD dispatch directly, dial 415-553-8090

When in doubt, call 911







Make the Right Call SF

Make the right call. Keep 9-1-1 available for emergencies.

9-1-1

Police, Fire & Medical

Available 24/7

Is there a danger to life, property or the environment?

Is there a crime in progress?

Is someone having a medical emergency and needs immediate assistance?

Is there a fire?

If you answered YES to any of these questions, immediately call 9-1-1.

3-1-1

City Services & Information Available 24/7

Police reports for crimes not in progress such as:

- -Auto Burglaries
- -Petty Theft
- -Vandalism

Report graffiti, potholes, abandoned vehicles, or blocked driveways.

- Garbage and recycling services
- Street and park maintenance
- Property Tax Payments

Birth Certificates

Marriage Licenses

Business Registration

415-553-0123 Police Non-Emergency Assistance Available 24/7

Noise complaints

Loitering

Citizen standby


Wellness checks





SFPD RESOURCES

EMERGENCY: 911 Non-Emergency: 553-0123 Cell Phone 911: 911 / 553-8090 Customer Service Center: 311 SFPD Tip Line: 566-0115 Anonymous Tip-Line 575-4444 Chinese Tip Line: 315-2435 Text a Tip: 847411 (Tip 411) Blessing Scam Hotline: 553-9219 Graffiti Abatement: 850-6951



TARAVAL STATION RESOURCES

Taraval Station: 759-3100 A/Captain Aaron Lozada: 759-3100 - Aaron.Lozada@sfgov.org Patrol Lieutenants: 759-3100 Taraval Administration & Community Sgt.: 759-3120 – Sgt. Lynn Pomatto Taraval Permits/ Code Abatement: 759-3123 – Officer Matt Faliano Neighborhood Deputy District Attorney: 553-1752 - Jack Shannon Website: www.taraval.org / Taraval Station E-mail: SFPDTaravalStation@sfgov.org To Reserve Our Community Room: taravalcommunityroom@sfgov.org (closed due to Covid)

OTHER RESOURCES

Dept. of Parking & Traffic: 553-1943 DPW Dispatch 695-2020 S.A.F.E. 553-1984



YOU CAN CALL 311 TO CONTACT THE DEPT. OF PUBLIC WORKS AND THE DEPT.OF ARKING AND TRAFFIC / SFMTA. YOU CAN ALSO REPORT/REQUEST: STREET OR SIDEWALK CLEANING GRAFFIT STREETLIGHT REPAIR WITCH DEPTING

ILLEGAL POSTINGS ABANDONED VEHICLES

AND MUCH MORE... CHECK OUT THEIR WEBSITE AT SF311.ORG.

ALL EMERGENCY CALLS: 911

Dispose of Unwanted and Expired Medication at Taraval Station

There is a secured bin at Taraval Station where you can dispose of unwanted and expired medication at any time of the day or night. The bin will accept any type of prescription and off the shelf medication.

When disposing the medication, please leave it in the original container with your personal information crossed out or removed. You can also place the medication into a clear plastic zip top bag-

gies. Contact the front desk officer and inform them that you want your medication dispose of. The officer will assist you. Please note that once an item that had been disposed of inside the bin, we cannot retrieve it. So make sure your ring, cell phone or anything of value is not accidentally disposed of.



We, the members of the San

Francisco Police Department, are committed to excellence in law enforcement and are dedicated to the people, traditions and diversity of our City. In order to protect life and property, prevent crime and reduce the fear of crime, we will provide service with understanding, response with compassion, performance with integrity and law enforcement with vision.