Taraval Station Newsletter January 18 - January 24



Inside this issue:

Page:

- 1 Newsletter
- 2 OMI Community Baby Shower
- 3 SFPD Makes Arrest In Park District Shooting
- 4 Help Us Improve. Take Our Surveys
- 5 SFPD Law Enforcement Cadets
- 6 San Francisco Police Activities League
- 7 Burglary Awareness Crime Prevention Video
- 8 Preventing Garage Door Break Ins
- 10 Package Theft Prevention Guide
- 11 Police Commission Disciplinary Actions Report
- 12 Crime Definitions
- 13 Previous Weeks Notable Incidents
- 16 Crime Maps (January 18 January 24)
- 19 Requesting Police Report Copy
- 20 Community Boards
- 21 Definition of Suspicious Activity & Community Policing
- 22 Bias Free Policing
- 23 Community Surveys
- 24 Feedback Commendations and Complaint
- 25 Join SFPD
- 26 What To Do During an Emergency
- 27 Make the Right Call SF
- 28 Resource Phone List



Dear Residents, Merchants, and Community Stakeholders of the Taraval District,

I am happy to be back in the Taraval District and I look forward to connecting with you all again. My priorities during my tenure will be to make the Taraval District a safe place to live in, visit, drive through, and work in. Our number one priority as a Police Department is always to reduce violent crime. Any person who commits a violent crime in the Taraval District will be aggressively pursued through relentless follow up and investigation. Property crime is also of concern and a top priority. Taraval officers investigate property crime collaboratively with other SFPD units such as our Burglary Unit and our Crime Scenes Investigation Unit to arrest those involved in auto burglaries and home burglaries. We also rely on our community partners who instinctively know when something in their neighborhood is not right so as the saying goes "If you see something say something." Look out for each other.

Please reach out to me if you have any questions or concerns.

-Captain Rainsford

There is wet weather in our forecast! Remember...

- Wipers On = Headlights ON
- Reduce Your Speed
- Caution for Pedestrians & Motorcyclists
- Allow for Extra Travel Time
- Be Aware Of Roadway Flooding
- Compared to the same date last year, 2020; as of 01/26/21 we are currently down 64% in theft from vehicles, 10% in assaults, 33% in robberies, and 32% in vehicle thefts. However, we are up 80% in home and commercial burglaries.
- If you are reporting a crime in progress, dial 9-1-1(415-553-8090 on cell phones) to report fires, medical emergencies or any emergency related to public safety. To report a non-emergency incident (a crime that has already occurred and the suspects are gone) please call the SFPD non-emergency phone number at 415-553-0123 or you can go online to file certain reports at https://www.sanfranciscopolice.org/get-service/police-reports/file-police-report
- Taraval Station



Captain Nicholas Rainsford

Commanding Officer

Taraval Station



Next Community Meeting:

Virtual Community Meeting With Captain Nicholas Rainsford

Thursday, February 18, 2021 6:00 PM

Taraval Community Room Will Bu

Thank you for subscribing to our Newsletter.

Please follow us on:

Twitter:

@SFPDTaraval

Website: http://www.taraval.org

OMI CULTURAL PARTICIPATION PROJECT CORDIALLY INVITES YOU TO OUR

COMMUNITY BABY SHOWER

Saturday, February 20th, 2021 12PM - 3PM


Location: 50 Broad Street (curbside) San Francisco, CA 94112 Walk-Up or Drive-Up

The OMI Cultural Participation Project, in partnership with Mission YMCA and Catholic Charities Aging Support Services, is hosting a Community Baby Shower to bless expectant parents and their babies in San Francisco District 11. We can't think of a better way to start the new year: helping new parents in our community with a healthy beginning. Please come join us, and grab a gift bag for your new family. In accordance with the San Francisco Department of Public Health, social distancing protocol will be observed.

Registration deadline is Wednesday, February 10th, 2021

Must reside in the 94112 or 94132 zip codes. Limited supplies: one gift bag per household.

Please RSVP to Maurice Rivers, Executive Director 415-729-3658 or jumpstreet1983@gmail.com





San Francisco Police Make Arrest in Park District Shooting 21-014

JANUARY 22, 2021 | 4:30 PM

On Saturday, January 16, 2021, at approximately 5:48 AM, San Francisco Police officers assigned to Park Station responded to the unit block of Sanchez Street for a report of a shooting. Officers arrived and located a 43-year-old male victim suffering from a gunshot wound. The victim was transported to a local hospital with non-life-threatening injuries. The victim told officers that he heard noises coming from a vehicle on Sanchez Street. The victim said he went to inspect the noise when he was confronted by the suspect. The suspect accused the victim of attempting to steal his car and an argument ensued. The suspect then produced a firearm and shot the victim. The victim fled on foot in fear of suffering further harm.

Investigators from the SFPD Night Investigations Unit developed information that led to the identity of the suspect, 44-year-old Haleem Williams of San Francisco. On Wednesday, January 20, 2021, Williams was taken into custody at the intersection of Lombard and Pierce Streets by members of the SFPD Night Investigations Unit and Special Investigations Unit. Williams was transported to San Francisco County Jail and booked on charges of assault with a firearm (245(a)(2) PC) and felon in possession of a firearm (29800(a)(1) PC).

While an arrest has been made, this incident is an open and active investigation. Anyone with information is asked to call the SFPD 24 Hour Tip Line at <u>1-415-575-4444</u> or Text a Tip to <u>TIP411</u> and begin the text message with SFPD.



The San Francisco Police Department is committed to excellence in law enforcement and is dedicated to the people, traditions, and diversity of our City. Our mission is to provide service with understanding, response with compassion, performance with integrity and law enforcement with vision.

As part of our ongoing outreach to engage with the community and measure our success, the Department has created a community survey link to obtain valuable community feedback, which will assist the Department in the development of our strategies to meet the needs of the community.

The Department has developed a Foot Beat/Bike Patrol survey to gather valuable community feedback on the effectiveness of the Foot Beat/Bicycle Patrol, as it relates to community policing and crime strategies and an Implicit Bias survey to measure progress in the Department's commitment to impartial policing and procedural justice.

Please take the time to fill out the Foot Beat/Bicycle and Implicit Bias surveys. If you have already filled out a survey, thank you! Your response will help SFPD better serve our City and continue to support our community through Safety with Respect.

SFPD Foot and Bike Patrol Survey

San Francisco Police Department Foot and Bike Patrol Survey (surveymonkey.com)

SFPD Implicit Bias Survey

San Francisco Police Department Implicit Bias Survey (surveymonkey.com)





San Francisco Police Activities League



LAW ENFORCEMENT CADETS

-Gain leadership and career skills
-Character development
-Community Service
-Internship at SFPD stations/Bureaus

4-Week summer training

Minimum qualifications:

- 14 20 years old
- Reside or attend school in San Francisco
 - Enrolled in high school/college
 - Have and maintain a 2.0 GPA
- Pass SFPD criminal history background check

Would you like to learn more about the program or SFPAL?
Please visit our website @sfpal.org or contact our office (415) 401-4666







San Francisco Police Activities League



We offer the following programs to SF youth:

- Fishing
- Flag Football
- SFPAL 49ers
 Football & Cheer
- Jiu-jitsu
- CrossFit
- Law Enforcement Cadets
- Virtual Chess
- Virtual Art

Building Community through Youth Sports and Healthy Activities









For More information or registration visit our website @ sfpal.org



SFPAL PO Box 31114 San Francisco, CA 94131

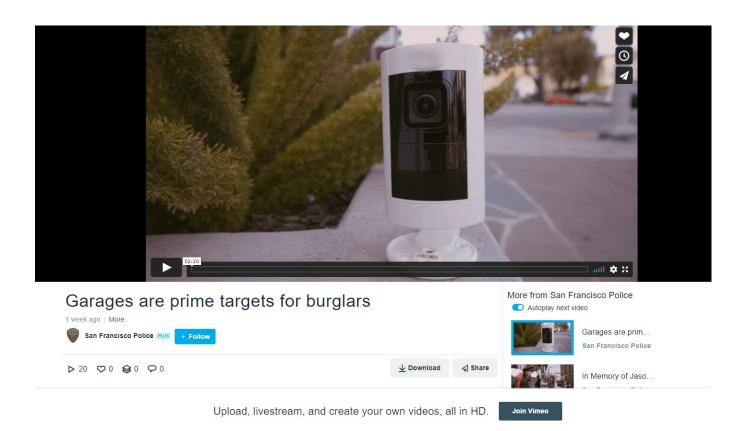
San Francisco Police Release Burglary Awareness Crime Prevention Video

The San Francisco Police Department would like to remind the public to stay safe and help protect yourself from vehicle and home burglaries. Below are some simple steps you can take to help prevent your home or vehicle from being burglarized.

- Do not leave valuables in your vehicle
- Remove garage door opener from your vehicle if parked outside your garage
- Lock the door from your garage leading inside your home
- "Block the cord" garage door openers have an emergency release cord that, when pulled, disconnects
 the door from the mechanism thereby making it easy for burglars to enter your garage

For more information on how to protect yourself, your family and your home from burglary please click on the link below and watch our safety video.

The video can be viewed by clicking this link: https://vimeo.com/477012071





PREVENT GARAGE DOOR BREAK-INS

Garages can sometimes be the most vulnerable area of the home and they are often the entry point most targeted by thieves because of the easy access to the home. Here are some tips to help secure your garage and protect it from theft.





ALWAYS CLOSE YOUR GARAGE DOOR

This may seem obvious, but just drive through any residential neighborhood and you'll likely see a few wide-open garage doors. This is an invitation to burglars and at the very least, you're allowing passersby to easily view the contents of your garage.



INSTALL MOTION-SENSITIVE LIGHTS

Homes and garages with poor exterior lighting become more appealing targets for burglars. Ensure all entry points are well-lit. Constant lighting supplemented by motion sensitive lighting is best.



REINFORCE THE GLASS ON THE GARAGE DOOR

Add vinyl adhesive to reinforce garage windows. You can also opt for a frosted or translucent glass design to allow sunlight in while obscuring contents inside.



DON'T LEAVE GARAGE DOOR REMOTE IN YOUR CAR

A garage door remote is basically another key into your home and thieves won't hesitate to use it if they find it. Opt to use a remote on a keychain.



INSTALL AN INTERIOR MANUAL GARAGE DOOR LOCK

When leaving on a vacation or for extended periods of time, disconnect automatic door motor and install a manual lock.



TIE EMERGENCY RELEASE CORD

Tying your emergency release cord into a small ball will make it more difficult to reach by thieves who manage to break the garage windows.



INSTALL SURVEILLANCE CAMERAS

There should be at least 1 exterior mounted camera facing the street and registered with the D.A.'s office.



SECURE ANY VALUABLES

Keep all tools in cabinet systems with locks and be sure to hang and lock any bicycles. As much as possible, try to avoid keeping valuable items in the garage or inside vehicles.



HAVE A QUALITY, FUNCTIONING GARAGE DOOR

Garage doors should be as secure, sturdy, and well-built as your front door and should remain in good condition and tight fitting. Deadbolts should also be added to the garage-to-house door.



INSTALL INTERIOR MAIL SLOT HOOD COVER

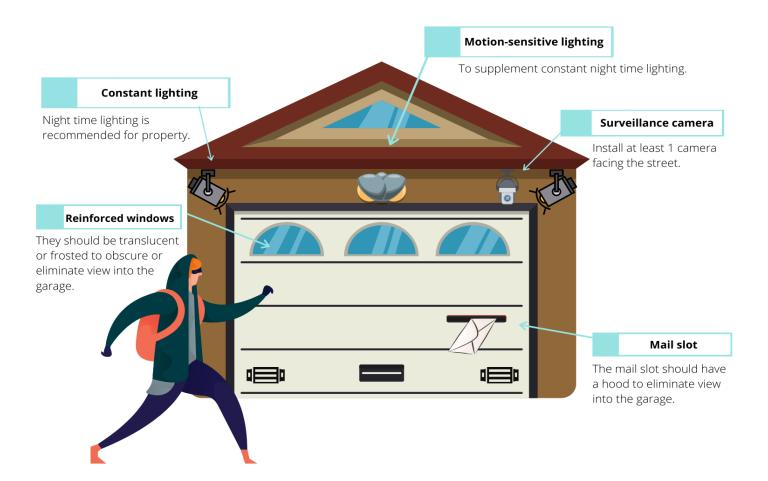
If the garage door is equipped with a mail slot, a hood cover will prevent any view into the garage and its contents, eliminating enticement to enter.

For additional information, please contact SF SAFE at (415) 553-1984 or visit sfsafe.org



PREVENT GARAGE DOOR BREAK-INS

ANATOMY OF A SAFE GARAGE



Your home is only as safe as its weakest entry point.

Your garage is an important part of your home and securing your garage is one of the most essential steps to securing your entire home. It is always recommended to regularly check and update your home's security system and safety measures.

For more information, please contact SF SAFE at (415) 553-1984 or visit sfsafe.org.

With the Covid-19 restrictions lifting in phases and many of us are starting to venture out again, here are some Package Theft Prevention Guide from SFSafe to help prevent your packages from being stolen.



PACKAGE THEFT PREVENTION GUIDE

■ WON'T BE HOME?

Use the "Hold Package" option at USPS.com to have packages held at location post office for pick up. You can also arrange for neighborhoods to pick up any packages that might be delivered.

USE SPECIAL SERVICES

Use USPS special services like Signature Confirmation or Registered Mail to add a layer of security.

REQUEST NONDESCRIPT PACKAGING

When completing your online order, opt for packaging that conceals the item or select the 'gift' option to ensure package arrives in a plain box especially when ordering from a high-end store.

NETWORK WITH NEIGHBORS

Neighborhood groups on social media or community apps can provide a system for reporting suspicious activity. This is also a good way to keep your deliveries and neighborhood secure.

PORCH AREA VISIBILITY

Keep the porch area clear and visible. The more likely a would-be thief is to be seen, the more likely they are to choose another target.

CUSTOMIZE DELIVERIES

Customize deliveries by adding specific delivery instructions using USPS.com and your tracking number. You can also schedule packages to arrive when you are home or reroute packages.

DELIVER TO SECURE LOCATIONS

Send packages to secure locations such as Amazon Lockers, FedEx and UPS locations, P.O. Boxes, and local post office.

USE MODERN ALTERNATIVES

Take advantage of contemporary options like smart lockers, lockboxes, cameras, motion detection lighting, alarms like Package Guard, and services like Doorman.



Visit www.sfsafe.org for more safety tips!

nfo@sfsafe.org | (415) 553-1984



Police Commission Disciplinary Actions "Veronese" Reports

Quarterly Disciplinary Review Board report is located at:

https://sfgov.org/policecommission/police-commission-disciplinary-actions-veronese-reports

Published Reports

Information to the community on Use of Force, Early Intervention System, FDRB Reports, Reports on IAD and Police Commission Sustained Complaints and Sworn Demographics and General information regarding the investigation of Officer Involved Shootings, including the Quarterly Update on Officer Involved Shooting Investigations located at:

https://www.sanfranciscopolice.org/your-sfpd/published-reports

Department Published Reports

Use of Force, Stops & Arrests

The Quarterly Report on Arrests, Uses of Force and Stop Data is published quarterly per section 96.A.3 of the San Francisco Administrative Code.

Firearms Discharges

Every time an officer discharges their weapon, no matter the circumstance, the Department convenes the Firearms Discharge Review Board (FDRB) per DGO 3.10. The FDRB meets as needed quarterly, and findings of the FDRB are presented to the San Francisco Police Commission.

Early Intervention System

The San Francisco Police Department's Early Intervention System (EIS) is a structured system that identifies and manages behaviors that result in performance related problems by individual members. The EIS system, per DGO 3.19, is a non-disciplinary intervention to assist members in professional development. EIS publishes reports quarterly.

Officer Involved Shootings (OIS) Historical Data

Officer Involved Shootings, Suspect-Involved, 2009 – 2019

SFPD updates the yearly statistics for the Officer Involved Shootings (OIS) Historical Data each year in February for the prior year.

Memorandum of Understanding (MOU) between the San Francisco District Attorney's Office and the San Francisco Police Department

The MOU outlines the agreement between the San Francisco District Attorney's Officer and the San Francisco Police Department regarding the procedures for the criminal investigation of "Covered Incidents" to determine if an officer committed a criminal offense.

Historical Traffic Stops Reports

The Department previously used eStop to collect information on traffic stops. On July 1, 2018, the Department discontinued the use of eStop and began using the State of California's Stop Data Collection System (SDCS). Current stop data collection can be found in the quarterly 96a Use of Force/Encounter Report for the correlating quarter.

Crime Definitions

Robbery – Robbery is the taking of property from another by using force or by using fear.

Assault – An assault is an unlawful attempt, coupled with the present ability, to commit a violent injury on another person.

Battery - (Misdemeanor battery) is any willful and unlawful touching of another. (Felony battery) is the use of force or violence upon the person of another that causes serious bodily injury.

*Assault is when a person swings their arm and **battery** is when that arm makes contact with another person.

Aggravated Assault – Assault upon another person with a deadly weapon or instrument other than a firearm or by any means of force likely to produce great bodily injury.

Burglary – The intent upon entry into a property to commit grand theft, petty theft, or any felony.

Grand Theft – Grand theft is theft committed when the value of the money, labor, or property taken exceeds \$950.

Petty Theft – Theft where the value of the property taken is less than \$950.



Previous Weeks Notable Incidents

*** Not all crimes are reported in the daily report, addresses shown are the "Unit Block" where the incident took place.

Daily Crime Report :: Mon – January 18, 2021

Theft

5:05 pm

1500 15th Ave

Officers responded to a report of a theft. The victim reported that he had locked his firearms in his safe when he left the location for the night. However, when the victim returned, he discovered that the safe was open and his firearms were missing. The victim stated that there were no signs of a forced entry.

Daily Crime Report :: Tue – January 19, 2021

Stolen Vehicle - Arrested

5:34 pm

300 Randolph St

An anonymous person reported that a vehicle had been parked suspiciously in front of the location for several days. Responding officers located the vehicle and made contact with the suspect, who was inside the vehicle. A computer check on the license plate revealed that the vehicle had been stolen on 12/22/20. After further investigation, the suspect was arrested.

Warrant Arrest - Arrested

8:54 am

San Jose Ave & Farallones St

Officers were on patrol in the area when they observed a vehicle that did not have front license plates. As the vehicle made a U-turn, the back license plate was observed to be partially covered by black paint. The officers conducted a traffic stop and a computer check on the driver revealed that he had four arrest warrants. A search of the vehicle located a pair of nunchucks, in plain view, inside. After further investigation, the driver was arrested.

Daily Crime Report :: Wed – January 20, 2021

Battery - Cited

9:26 pm

200 Granada Ave

Officers responded to report of battery. Responding officers arrived at the location and determined that both parties had hit each other. After further investigation and after both parties requested to press charges against each other, both parties were cited.

<u>Threats</u>

7:41 pm

1600 Rivera St

The victim arrived at Taraval Station to report that he and his friends had been crank calling the suspect, an acquaintance from high school, multiple times for a while. Recently, the suspect responded to one of their calls by sending a photo of himself holding a gun and threatening to look for the victim.

Previous Weeks Notable Incidents (Cont.)

Daily Crime Report :: Thu – January 21, 2021

Fire Report

10:44 pm

1400 48th Ave

An unknown caller reported that someone had just run out of a nearby residence while yelling that there was a fire inside the building. The fire was later extinguished by SFFD who reported that the incident was deemed suspicious and would require further investigation.

Daily Crime Report :: Fri – January 22, 2021

Brandishing a Weapon - Cited

6:40 am

48th Ave & Kirkham St

Officers responded to a report of an altercation between two subjects. The victim, who was walking his dog, reported that the suspect had suddenly emerged from behind several parked cars. The victim stated that the suspect was holding a stick in each hand and raised one of them in a confrontational manner before lowering it and walking up to the victim until he was almost nose to nose with the victim. The victim, feeling threatened, punched the suspect in response. The suspect then walked away from the victim. Responding officers located the suspect and after further investigation, the suspect was cited.

Battery

8:39 pm

200 West Portal Ave

Officers responded a store regarding a battery. The victim, an employee, reported that the suspect had gotten angry and yelled at the victim for confronting her about shoplifting. The suspect then pushed the victim twice, causing the victim to fall to the ground. The suspect then immediately fled the area.

Theft of an Animal

<u>6:41 pm</u>

101 Tapia Dr

Officers responded to a report of a person causing noise and banging on the door. Responding officers arrived at the location and made contact with the victim, who reported that she had been banging on her neighbors' door because she believed that her neighbor son's therapist had stolen the dog. However, the victim could not provide further information concerning the incident.

Battery

5:09 pm

Kirkham St & 20th Ave

The victim arrived at Taraval Station to report a battery. The victim stated that she had been walking home when she walked past the suspect, her neighbor's son, on the sidewalk. Without warning, the victim suddenly felt someone pushing her on to the ground and she fell down before seeing the suspect immediately run away from her. The victim stated that she had not any incidents or issues with the suspect but did have a history of altercations with the suspect's mother.

Previous Weeks Notable Incidents (Cont.)

Daily Crime Report :: Sat – January 23, 202

No notable incidents for this day. For more information, Go to http://www.taraval.org/?p=18365

Daily Crime Report :: Sun – January 24, 2021

Assault 8:24 pm

4100 Noriega St

The victim stated that he had parked his vehicle and exited it to visit a family member when the suspect approached him and argued about the parking space. The victim attempted to ignore the suspect and continued walking when the suspect threw a plastic bottle at him and walked away from the victim. However, shortly afterwards, the suspect returned and hit the victim twice on each forearm with a wooden furniture leg. The suspect then fled the area. Responding officers located the suspect and after further investigation, the suspect was arrested.

Stolen Vehicle - Arrested

10:07 am

Alemany Blvd & Crystal St

Officers responded to a report of a possible stolen vehicle that had been parked in the area. The victim reported that she had been receiving parking tickets for her vehicle at an unfamiliar location. Responding officers located the victim's vehicle and detained two suspects. After further investigation, the two suspects were arrested

Burglary - Arrested

3:16 am

00 Riverton Dr

The victim reported that she had heard suspicious noises from the garage before receiving a motion alert from her security camera system. The victim's husband went to investigate and discovered the suspect inside the garage and chased him out of the garage before detaining the suspect. The victim's husband reported that a bicycle was also missing from the garage. Responding officers located the bicycle and after further investigation, the suspect was arrested.

Note: Not all crimes are reported Read More

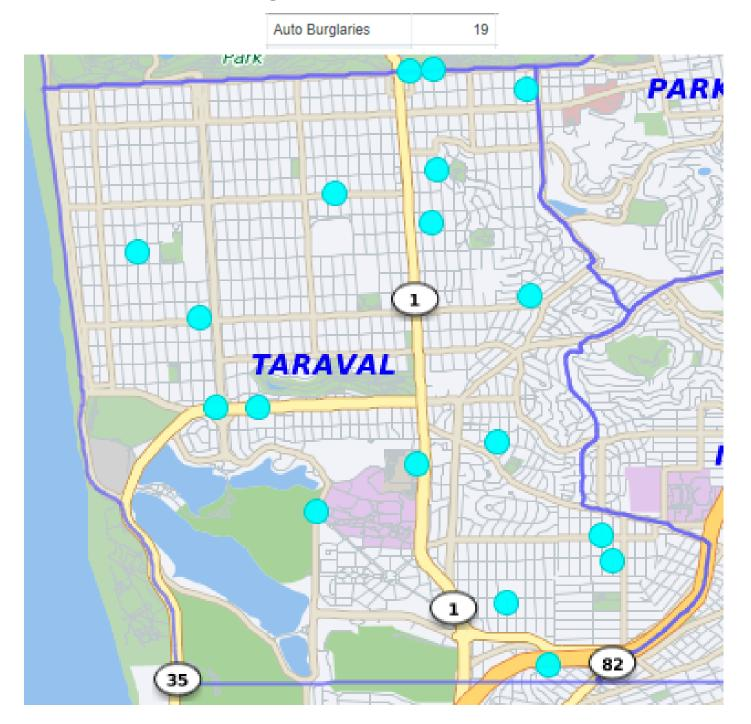
Daily Crime Reports

Do you want to know what happens daily in the District?

Read more at http://www.taraval.org/?cat=14

January 2021.3

Auto Burglaries 01/18/20 - 01/24/21



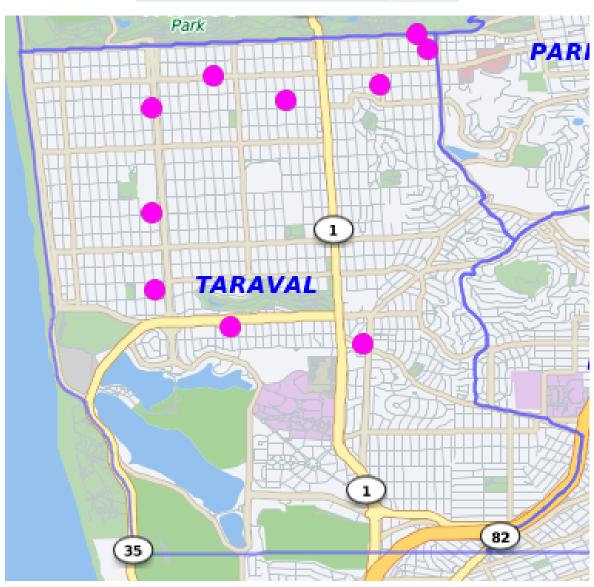
If the dots does not add up to the number, there may be multiple incidents with the same address.

*Note: The map accurately reflects the information available at the time of preparation. Numbers may or may not change as more information becomes available. *Production date 01/26/21 - 1300 hrs*

Commercial and Residential Burglaries

01/18/20 - 01/24/21

BURGLARY	Attempted Forcible Entry	1
	Forcible Entry	8
	Unlawful Entry - No force	1
		10



If the dots does not add up to the number, there may be multiple incidents with the same address.

*Note: The map accurately reflects the information available at the time of preparation. Numbers may or may not change as more information becomes available. *Production date 01/26/21—1300 hrs*

Robbery 01/18/20 - 01/24/21

ROBBERY	Firearm	0
	Knife or Cutting Instrument	0
	Other Dangerous Weapon	0
	Strongarm (no weapon)	0
		0

If the dots does not add up to the number, there may be multiple incidents with the same address.

*Note: The map accurately reflects the information available at the time of preparation. Numbers may or may not change as more information becomes available. *Production date 01/26/21 - 1300 hrs*

Request a Police Incident Report Copy

The San Francisco Police Department is concerned for your health and safety, especially during the COVID-19 pandemic. We have closed our in person request window at Police Headquarters (1245 3rd Street) to adhere to social distancing recommendations and to minimize exposure to the coronavirus. Please note copies of Police Incident Reports **ARE NOT** available from Police Stations. **Obtaining a copy of your report is FREE**. See options below to request a police report.

I WOULD LIKE TO REQUEST A COPY OF MY POLICE REPORT *REPORTS ARE NOT TO BE RELEASED AT DISTRICT STATIONS*

Determine the type of report and whom is requesting:

- Victim of a DV, Sexual Assault, Stalking, Elder Abuse, or Human Trafficking Go to Step 2
- General Crime or Collision Report Go to step 3
- Public Information or Voluminous Requests— Go to Step 4
- Media requests direct to Media Relations 415-837-7395 or sfmediarelations@sfgov.org

Station personnel are not authorized to release this report to the public. The release will be facilitated through CISU only (sfpd.records@sfgov.org)

Victim of DV, Sexual Assault, Stalking, Elder Abuse, or Human Trafficking

1. Provide SFPD Form 591 (appropriate language version) to requestor.

- During business hours (0800 hrs. to 1700 hrs. Monday Friday) Call CISU 415-575-7232 and ask to speak with a Supervisor. They will walk you through next steps.
- 3. NOT during business hours (1800 hrs. to 0800 hrs. or anytime Saturday and Sunday), notify the requestor that they may mail, email or provide form to CISU in person. CISU will process the request within 5 business days.

CISU is located at Police Headquarters 1245 3^{rd} Street, Main Floor Lobby. CISU is open to the public from **0800 hrs. to 1700 hrs. Monday – Friday.**

For more info go to SFPD website → Get Service → Obtain a Police Report or Traffic Collision Report → Domestic Violence, Sexual Assault, Stalking, Human Trafficking, Elder Abuse

**Note to Station: On occasion CISU may contact Station personnel to facilitate the validation of an individual's identification. CISU will provide instruction at time of contact.

Station personnel are not authorized to release this report to the public. The release will be facilitated through CISU only (sfpd.records@sfgov.org)

- General Crime: Provide SFPD Form 491E (or appropriate language version) to requestor. They may
 mail, email or provide form to CISU in person. CISU will process the request within 10 calendar days
- Collision report (Hit & Run, Drunk Driving and Personal Injury cases): Provide SFPD Form 491E (or appropriate language version) to requestor. Generally, a Collision report is not available until a minimum of 5 days after the date of the incident.

For more info go to SFPD website \rightarrow Get Service \rightarrow Obtain a Police Report or Traffic Collision Report

Public Information or Voluminous Requests or requests for incident photos, video, body camera footage, statements, etc. direct them to make a Public Records Request via:

 $\underline{\text{https://www.sanfranciscopolice.org/get-service/public-records-request}}$

SFPD 602

January 2021.3

2

3

4

19



Community Boards Conflict Resolution Center

601 Van Ness Avenue, Suite #2040, San Francisco, CA 94102 (415) 920-3820 • CommunityBoards.org

WHAT IS MEDIATION?

Mediation is a confidential and voluntary meeting where people discuss difficulties they are having with each other assisted by impartial third-parties, our Community Mediators.

Mediators help people come up with workable and lasting solutions. They do not give advice or make judgments. The goal is to help everyone feel heard, understood and respected.

IS THIS YOUR PROBLEM?

- Noise disturbance
- · Landlord & tenant disputes
- · Roommate disagreements
- · Family conflicts
- · Neighbor issues
- Communication breakdowns
- Harassment
- · Tree & vegetation care
- Fence maintenance
- · Property repairs
- · Pet problems
- Parking issues
- Vandalism or graffiti
- · Or something else?

Start Your Mediation Today!

¿QUÉ ES LA MEDIACIÓN?

La mediación es una reunión de tipo voluntario y confidencial, en donde las personas que se encuentran en dificultades con otras se reunen para discutir entre ellas con la ayuda imparcial de terceras personas, las cuales son nuestros mediadores comunitarios.

Los mediadores ayudan a la gente a encontrar soluciones prácticas y duraderas. Los mediadores no dan consejos ni hacen juicios. El objetivo es ayudar a todos a sentirse escuchados, comprendidos y respetados.

¿ES ÉSTE SU PROBLEMA?

- · Bulla, ruido
- Disputas entre propietarios e inquilinos
- Desacuerdos entre compañeros de cuarto
- · Conflictos familiares
- · Problemas de vecinos
- · Interrupciones de la comunicación
- · Acoso, hostigamiento
- · Cuidado de la vegetación
- · Cuidado de la cerca
- · Reparaciones de propiedades
- · Problemas con las mascotas
- · Problemas con el estacionamiento
- · Vandalismo o graffiti
- · Otros problemas

¡Inicie hoy su mediación!

何謂調解?

調解是一種另類解決爭議的方 法,由獨立第三者(我們的社 區調解員)協助調解爭議雙方 的矛盾。調解過程是完全自願 及保密的。

調解員協助當事人通過談判尋求共同所能接受的最終解決方案。調解員是客觀的,不會參與自己的意見,或者判斷。除了解決矛盾,調解的目的是讓當事人雙方覺得他們的問題被重視,理解和尊重。

您是否遇到過以下的問題?

- 噪音干擾
- 業主與租客的糾紛
- 室友分歧
- 家庭衝突
- 鄰居關係
- 溝通障礙
- 緊擾
- 花木樹草的護理
- 護欄維修
- 物業維修
- 確物問題
- 停車問題
- 惡意破壞或塗鴉
- 其他問題

今天開始調解!

Definition of Suspicious Activity

Suspicious activity is any observed behavior that could indicate a crime-related incident has been committed, or about to be committed. Unusual items or situations: A vehicle is parked in an odd location, a package/luggage is unattended, a window/door is open that is usually closed, or other out-of-the-ordinary situations occur.

Examples of Suspicious Activity:

- An individual peering into vehicles, to try, and locate any valuables left unattended.
- An individual trying door handles to vehicles, and/or residences to gain access to the vehicle and/or residence.
- An individual checking front doors of residences to locate any unattended packages or individuals following delivery trucks to see where the truck is dropping off packages.
- Please dial 911 to report crimes in progress, suspicious activity or for life threatening emergencies. If it is not an emergency, dial (415) 553-0123.



Definition of Community Policing

Community policing, or community-oriented policing, is a strategy of policing that focuses on police building ties and working closely with members of the communities.

Homeless Outreach and Outreach to Drug Users:

Taraval Station has two officers that coordinate with city agencies to provide outreach and assistance to rehabilitate those who are dependent on illegal drugs and outreach to homeless individuals to connect them with resources and support.

Foot Patrols:

Taraval Station has 3 foot beat locations. These officers are assigned to Irving St, West Portal Ave and Ocean Ave.

Monthly Police Community Relations Meetings:

Monthly community meeting are currently on hold due to the current situation, we will update everyone with the date and location of our next meeting. Stay tune for more info.

Email Updates:

Taraval Station will send out newsletter updates to residents in the District that alerts residents of crime trends, upcoming community events, crime prevention tips, and information on how to contact officers at the District Station.





A guiding principle of the San Francisco Police Department is its commitment to treating all people with dignity, fairness, and respect. It is crucial for our members to carry out their duties in a manner free from bias and eliminate any perception of policing that appears biased. Biased policing is unsafe, unjust, and ineffective. It also alienates the public, fosters distrust of police, and undermines legitimate law enforcement efforts.

The SFPD is dedicated to ensuring our officers and professional staff provide unbiased, quality service to the diverse communities we work for.

Our goal is to provide fair and positive interactions between San Francisco officers and the people we are proud to serve.





Community Surveys

The San Francisco Police Department is committed to excellence in law enforcement and is dedicated to the people, traditions and diversity of our City. Our mission is to provide service with understanding, response with compassion, performance with integrity and law enforcement with vision.

As part of our ongoing outreach to engage with the community and measure our success, the Department has created a community survey link to obtain valuable community feedback for our community events and programs, which will assist the Department in the development of our strategies to meet the needs of the community. If you have recently attended or participated in an event or program hosted by the Department (such as Coffee with a Cop, National Night Out, ALERT program, Youth Summer program, Community Academy or Town Hall Meeting), and have feedback regarding the event or program you attended, please take some time to fill out our community survey.

The Department has also developed a Foot Beat/Bike Patrol survey to gather valuable community feedback on the effectiveness of the Foot Beat/Bicycle Patrol, as it relates to community policing and crime strategies and an Implicit Bias survey to measure progress in the Department's commitment to impartial policing and procedural justice. Please take the time to fill out the Foot Beat/Bicycle and Implicit Bias surveys. If you have already filled out a survey, thank you! Your response will help SFPD better serve our City and continue to support our community through Safety with Respect.

Community Surveys | San Francisco Police Department

Community Events Survey

If you recently attended or participated in an event or program hosted by the Department such as Coffee with a Cop, National Night Out, or ALERT program, please take some time to fill out our community events survey.

TAKE OUR COMMUNITY EVENTS SURVEY

Powered by SurveyMonkey

San Francisco Police Department Community Events Survey (surveymonkey.com)

Foot & Bike Patrol Survey

If you interacted with foot beat or bike patrol officers, please take some time to fill out our foot and bike patrol survey. Your response will help SFPD determine community policing and crime strategies.

TAKE OUR FOOT & BIKE PATROL SURVEY

Powered by SurveyMonkey

<u>San Francisco Police Department Foot and Bike Patrol Survey</u> (<u>surveymonkey.com</u>)

Implicit Bias Survey

If you recently interacted with our officers, please take some time to fill out our implicit bias survey which will measure progress in the Department's commitment to impartial policing and procedural justice.

TAKE OUR IMPLICIT BIAS SURVEY

Powered by SurveyMonkey

San Francisco Police Department Implicit Bias



Police Commendation

https://www.sanfranciscopolice.org/get-service/police-commendation

Everyone appreciates a compliment! There are several ways you can offer a compliment to our officers and civilian workers for a job well done:

You can email the Captain of the station in your neighborhood. For Taraval Station, Email Aaron.Lozada@sfgov.org You can contact the department's Community Engagement Division, at: sfpov.org.

You can also write to or email Chief William Scott: SFPDChief@sfgov.org
San Francisco Police Headquarters, Chief's Office
1245 3rd Street, 6th Floor
San Francisco, CA 94158

Police Complaint

https://www.sanfranciscopolice.org/get-service/police-complaint

The San Francisco Police Department is committed to ensuring that all of our officers and civilian staff provide unbiased, quality service to our City's diverse communities. Toward that goal, the SFPD and the City of San Francisco provide several ways to file a complaint.

The Department of Police Accountability is charged with impartially investigating complaints against SFPD officers and making policy recommendations regarding police practices. You can also call the DPA at 1-415-241-7711 (the TTY line is 1-415-241-7770) or visit the Department of Police Accountability website to file a complaint at https://sfgov.org/dpa/.

The DPA is located at 1 South Van Ness Ave., 8th Floor, San Francisco, CA 94103.

You may also contact a department supervisor at any SFPD police station. <u>Each station</u> is open 24 hours a day. SFPD personnel are required to receive complaints courteously and to assist you with filing them.

NOW'S THE TIME

JOIN THE SFPD GO TO SEPDCAREERS COM





Join the SFPD – and be part of San Francisco's finest!

San Francisco is a world-class city with a world-class police force. From Fisherman's Wharf to Golden Gate Park and from Nob Hill to the Tenderloin, whether we're on foot patrol, horseback, or in squad cars, investigating felonies, responding to emergencies or leading classes on public safety, we're working with you to help keep our community safe.

"The San Francisco Police Department offers qualified men and women the opportunity to make a positive difference in our citizens' daily lives. I encourage you to apply today to see how you can become one of San Francisco's finest."

- Chief William Scott

Applying is easy!

We are accepting Entry Level (Q-2) Police Officer applications. To apply please follow the 2-step process:

- Apply with the City and County of San Francisco at www.jobaps.com/sf (Entry Level (Q-2) Police Officer)
- 2. Go to www.nationaltestingnetwork.com, choose law enforcement and register to take the San Francisco Police Department's Written Examination*.

*As part of this process, you will need to establish an account with NTN. A fee is required to take the written examination. Candidates with demonstrated financial hardship may submit a request to have the fee waived prior to test registration. See "Candidate FAQ #27" on the NTN website (https://nationaltestingnetwork.com/publicsafetyjobs/faqs.cfm) to learn more on how to apply for a fee waiver.

Have Questions? Contact the San Francisco Police Department Recruitment Unit

1245 3rd Street, 5th Floor, San Francisco, CA 94158

Phone: 415-837-7270 Fax: 415-575-6095



joinsfpd@sfgov.org



@SFPDRecruitment

The San Francisco Police Department values diversity in its workforce, and is committed to fair and equal treatment of all applicants for employment. Discrimination on the basis of sex, race, religion, color, national origin, ancestry, disability, medical condition, marital status, sexual orientation, or other protected categories is prohibited and unlawful.



How to Describe a Suspect

Providing a detailed description of a criminal suspect can help solve crimes in San Francisco. Suspects can easily change their appearance with a hat, jacket or glasses. It is important to be mindful of unique characteristics such as body markings, tattoos, shoes and specific clothing markings, like logos.

Note the Following Unique Characteristics:

Rac	ceSe	< Age	Height_	Weight
Hai	rEyes	Comp	lexion	
•	Physical Characteristic walk, mustache, glasse	` 0	y build, scars, ma	rks, tattoos, manner of
•	Clothing (type and cold	or, logos or brand	d names, shoes, j	ewelry, accessories)
•	Weapon (type of weap	on used by the s	suspect: rifle, shot	gun, automatic,
•	Remarks (note anythin	g the suspect sa	ys, accent, any n	ames used)
•	Means of Escape (vehicolor, traveling in which		se plate number,	year, make, model,

If it's safe, take a photo of the suspect, vehicle, license plate number, etc.

What to Do During an Emergency



How to Call 911 in an Emergency

- ☑ Remain Calm and Dial 911 Immediately
 - · WHEN to Dial 911
 - · If a crime is posing an immediate threat to you or others
 - · If there is a medical emergency
 - · If the incident is in progress
 - · If the incident just occurred and you know where the suspect is
- ☑ State the following information:
 - WHERE the incident is happening and WHAT is occurring, for example: "I'm at 1234 Market Street and I've just been robbed"
 - · Tell the operator if you are in immediate danger or are being threatened
 - Be brief, clear and accurate
- oxdot As long as it is safe, stay on the line and answer the operator's questions
- ☑ Describe each suspect separately from head to toe (see more information on the back of this card)

Other Methods of Reporting

- ☑ To file a report online, visit sanfranciscopolice.org/Reports
- ☑ For TTY users, pressing the space bar every few seconds will help your call be recognized faster
- ☑ For non-emergency reporting, dial 311 or 415-553-0123 within SF or 415-701-2311 outside SF
- ☑ To call SFPD dispatch directly, dial 415-553-8090

When in doubt, call 911





Make the Right Call SF

Make the right call. Keep 9-1-1 available for emergencies.

9-1-1

Police, Fire & Medical Available 24/7

Is there a danger to life, property or the environment?

Is there a crime in progress?

Is someone having a medical emergency and needs immediate assistance?

Is there a fire?

If you answered YES to any of these questions, immediately call 9-1-1.

3-1-1

City Services & Information

Available 24/7

Police reports for crimes not in progress such as:

- -Auto Burglaries
- -Petty Theft
- -Vandalism

Report graffiti, potholes, abandoned vehicles, or blocked driveways.

Garbage and recycling services

Street and park maintenance

Property Tax Payments

Birth Certificates

Marriage Licenses

Business Registration

415-553-0123 Police Non-Emergency Assistance Available 24/7

Noise complaints

Loitering

Citizen standby


Wellness checks

KEEP 9-1-1 AVAILABLE FOR EMERGENCIES 9-1-1 3-1-1 415-553-0123 POLICE, FIRE & MEDICAL CITY SERVICES & INFORMATION POLICE NON-EMERGENCY ASSISTANCE AVAILABLE 24/7 AVAILABLE 24/7 AVAILABLE 24/7 · Is there a danger to life, Noise complaints · Police reports for crimes Loitering property or the environment? not in progress such as: · Wellness checks Auto Burglaries · Is there a crime in progress? - Petty Theft · Is someone having a medical - Vandalism emergency and needs · Report graffiti, potholes, immediate assistance? abandoned vehicles, or · Is there a fire? blocked driveways. If you answered YES to any of Garbage and recycling these questions, immediately services call 9-1-1. · Street and park maintenance · Property Tax Payments · Birth Certificates MAKETHERIGHTCALLSF.ORG Marriage Licenses · Business Registration

SFPD RESOURCES

EMERGENCY: 911

Non-Emergency: 553-0123 Cell Phone 911: 911 / 553-8090 Customer Service Center: 311 SFPD 24 hour Tip Line: 575-4444 Anonymous Tip-Line 575-4444 Chinese Tip Line: 558-5588 Text a Tip: Tip411 (847411) Blessing Scam Hotline: 553-9219 Graffiti Abatement: 850-6951



TARAVAL STATION RESOURCES

Taraval Station: 759-3100

Captain Nicholas Rainsford: 759-3100 - nicholas.rainsford@sfgov.org

Patrol Lieutenants: 759-3100

Taraval Administration & Community Sgt.: 759-3120 – Sgt. Lynn Pomatto Taraval Permits/ Code Abatement: 759-3123 – Officer Matt Faliano Neighborhood Deputy District Attorney: 553-1752 - Jack Shannon

Website: www.taraval.org / Taraval Station E-mail: SFPDTaravalStation@sfgov.org

To Reserve Our Community Room: taravalcommunityroom@sfgov.org (closed due to Covid)

OTHER RESOURCES

Dept. of Parking & Traffic: 553-1943

DPW Dispatch 695-2020

S.A.F.E. 553-1984



YOU CAN CALL 311 TO CONTACT THE DEPT. OF PUBLIC WORKS AND THE DEPT.OF ARKING AND TRAFFIC / SFMTA. YOU CAN ALSO REPORT/REQUEST:

STREET OR SIDEWALK CLEANING

- GRAFFITI
- STREETLIGHT REPAIR
- ILLEGAL POSTINGS
- ABANDONED VEHICLES
- AND MUCH MORE... CHECK OUT THEIR WEBSITE AT SF311.ORG

ALL EMERGENCY CALLS: 911

Dispose of Unwanted and Expired Medication at Taraval Station

There is a secured bin at Taraval Station where you can dispose of unwanted and expired medication at any time of the day or night. The bin will accept any type of prescription and off the shelf medication.

When disposing the medication, please leave it in the original container with your personal information crossed out or removed. You can also place the medication into a clear plastic zip top bag-

gies. Contact the front desk officer and inform them that you want your medication dispose of. The officer will assist you. Please note that once an item that had been disposed of inside the bin, we cannot retrieve it. So make sure your ring, cell phone or anything of value is not accidentally disposed of.



We, the members of the San

Francisco Police Department, are committed to excellence in law enforcement and are dedicated to the people, traditions and diversity of our City. In order to protect life and property, prevent crime and reduce the fear of crime, we will provide service with understanding, response with compassion, performance with integrity and law enforcement with vision.